## Federal Crime Data, 2017

When the FBI's Uniform Crime Reporting (UCR) Program began publishing federal crime data for 2015, the first report in the fall of 2016 promised a fluid process that was committed to finding ways to present federal crime data and expand on it yearly. Making good on that promise, this UCR Federal Crime Data report added additional data last year and framed the data to more closely fit the established UCR standard. Federal data presented this year expands again with additional data from the U.S. Department of Justice Office of Inspector General (DOJ OIG).

## The Traditional Model of UCR

The concept of *offenses known* was adopted in 1929 by the International Chiefs of Police as the data that would be collected in the UCR Program. The aim was to get a true sense of crime in the nation. The UCR Program was designed to be an innate step for local and state agencies to report the crimes that were most common and most likely to come to the attention of law enforcement. However, because of the types of crimes federal agencies investigate, the way they investigate and build cases is often fundamentally different than that of local and state agencies. As a result, it has typically been difficult to fit the square peg of federal crime data into the round hole of UCR.

A few agencies, such as the National Institutes of Health (NIH) and several agencies within the U.S. Department of the Interior (DOI), investigate in ways similar to local or state authorities. These federal agencies have long reported data to the UCR Program. However, other federal agencies, the FBI included, found it more difficult to fit into the UCR model. This annual report was originally designed as a stepping-stone to finding ways to provide a similar transparency and access to federal crime data the UCR Program has brought to local, state, and tribal crime data for nearly 90 years.

This year's edition of *Federal Crime Data* moves closer to that goal. The arrest data from the FBI, the Bureau of Alcohol, Tobacco, Firearms and Explosives (ATF), the United States Marshals Service (USMS), and the DOJ OIG have all been mapped to correspond to the UCR's National Incident-Based Reporting System (NIBRS) offense codes. This makes the overlay of federal data with local and state data much easier.

## **Federal Agencies Presenting Traditional UCR Data**

The federal agencies (e.g., the DOI and the NIH) that have previously provided traditional UCR offense data and employee counts to the Program were for many years included in Table 11 and Table 81 of *Crime in the United States*. The data declaration pages, which help the user better understand the data, and the methodology used for these two tables are located in the Data Declarations and Methodology section at the end of this report.

# Federal Table 1 Offenses Known to Law Enforcement

by Federal Agency, 2017

Agency	Unit/Office	Violent crime	Murder and nonnegligent manslaughter	Rape	Robbery	Aggravated assault	Property crime	Burglary	Larceny- theft	Motor vehicle theft	Arson
National Institutes of Health		0	0	0	0	0	78	0	78	0	0
United States Department of the Interior:	Bureau of Indian Affairs <sup>1</sup> Bureau of Land Management	10	0	0	0	10	561	10	517	34	3
	Bureau of Reclamation	0	0	0	0	0	1	1	0	0	0
	Fish and Wildlife Service National Park Service	14 276	0 7	1 49	1 62	12 158	140 4,368	17 119	106 4,155	17 94	2 44

<sup>&</sup>lt;sup>1</sup>The Bureau of Indian Affairs submits these statistics to the FBI Uniform Crime Reporting Program on a monthly basis throughout the calendar year and can be found in Table 11 of *Crime in the United States, 2017*.

#### Federal Table 1, download Excel

# Federal Table 2 Full-Time Law Enforcement Employees

by Federal Agency, 2017

Agency	Unit/Office	Total law enforcement employees	Total officers	Total civilians
National Institutes of Health		77	77	0
United States Department of the Interior:	Bureau of Indian Affairs <sup>1</sup>	1,061	326	735
	Bureau of Land Management Bureau of Reclamation	305 100	285 87	20 13
	Fish and Wildlife Service	653	653	0
	National Park Service	2,540	2,144	396

<sup>&</sup>lt;sup>1</sup>Tribal figures represented throughout Table 81 of *Crime in the United States, 2017* may be included in the aggregated totals listed under the Bureau of Indian Affairs data.

#### Federal Table 2, download Excel

## **Additional Federal Data**

#### Comparability of federal data to state and local data

All crime data create some concerns regarding comparability. In *UCR Statistics: Their Proper Use*, the UCR Program cautions "there are many factors that cause the nature and type of crime to vary from place to place." It is important for users of UCR data, including federal data, to avoid drawing such simplistic conclusions as one area is safer than another or one agency is more or less efficient than another based *solely* on crime counts.

The best approach to viewing the federal data offered in this compilation is to use it to gain an overall impression of the intensity of certain types of offenses within a specific area by overlaying the federal arrests in conjunction with the local

and state information. As developments in the data collection continue to occur, more details will become available from federal agencies, and these impressions will become more sharply focused.

Federal crime data are often different from local and state data, not only in their collection, but also in their generation. The UCR Program has built its traditional data collection on three triggering events common to local and state agencies. Offense information begins with either, first, a complaint of a victim/citizen or, second, the observation of a crime in progress by a law enforcement officer. A third trigger for data occurs when an arrest is made and information related to that occurrence is reported.

For federal agencies, the initiation of investigation may be prompted in different ways. Many crimes, such as human trafficking and hate crime and their associated data, are brought to the attention of the FBI in much the same fashion:

- Reports from victims
- Liaisons with other law enforcement agencies
- Information about victims (e.g., human trafficking, hate crime) brought to the attention of the FBI by nongovernmental organizations
- Reports from the media

The decision to handle a crime as a federal investigation or as a local investigation is determined on a case-by-case basis. Some of the factors that enter into the decision for federal agencies to pursue an investigation are the available evidence, the availability of resources at the local level, and, in the case of hate crime, statutory provisions that determine whether the U.S. Attorney will accept the case as a federal one. In addition, some states do not have a hate crime statute under which to pursue a case.

#### Why federal numbers are smaller than those of other UCR agencies

As mentioned previously, federal investigations, by nature, often begin under different circumstances and proceed and conclude on different timeframes than investigations conducted by local and state agencies. Just as federal agencies often do not have traditional *offenses known* to report, they also typically do not have a number of offenses to report until a case has been built and an arrest or indictment has occurred. Perhaps most impactful on the federal numbers is the fact federal agencies often play a collaborative role with local and state agencies in crime investigations. Because the UCR Program has the "most local reporting" rule, which specifies the agency involved that is the most local jurisdiction should report the incident to the UCR Program, investigations and arrests that federal authorities have been involved with are often reported by city, county, state, or tribal agencies.

#### Why don't the offenses in the tables match those presented in Crime in the United States?

Since its origination, this report's aim has been to assimilate federal crime data into the UCR environment. UCR staff have been working since the beginning of this report series to align data from federal record keeping systems with the UCR model. Last year's 2016 edition of *Federal Crime Data* accomplished that by mapping federal data to NIBRS offense codes. However, *Crime in the United States* currently presents UCR data using the older Summary Reporting System's offenses. Going forward, as the entire UCR Program moves to NIBRS by 2021, the national UCR staff will continue to strive to make the presentation of federal data more wholly fit the standard of UCR.

#### **Federal Arrest Data**

The data declaration pages, which help the user better understand the data presented in this report, and the methodology for all tables are located in the Data Declarations and Methodology section at the end of this report.

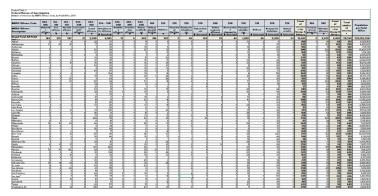
## **Federal Bureau of Investigation**

This section provides federal data in the form of the number of arrestees by FBI field offices.

#### **Federal Table 3**

#### **FBI Number of Arrestees**

by NIBRS Offense Code by FBI Field Office, 2017



Click on Thumbnail to jump to table in Appendix

## Federal Table 3, download Excel

Because of the interest in the crime of Child Exploitation, UCR staff present this extraction from Federal Table 3. These extracted data are included in the table above under the headings: Kidnapping and Abduction, Pornography and Obscene Material, Sex Offenses, and Human Trafficking.

#### **Federal Table 3A**

#### **FBI Number of Arrestees for Child Exploitation**

by NIBRS Offense Code by FBI Field Office, 2017

Federal Table 3A

Federal Bureau of Investigation

Number of Arrestees for Child Exploitation, 2017

Field Office	Arrests	Population per Field Office
Albany	44	4,029,168
Albuquerque	23	2,088,070
Anchorage	24	739,795
Atlanta	29	10,429,379
Baltimore	23	7,014,116
Birmingham	9	2,874,079
Boston	24	10,598,160
Buffalo	48	2,804,099
Charlotte	46	10,273,419
Chicago	15	9,327,020
Cincinnati	38	5,928,861
Cleveland	25	5,729,748
Columbia	11	5,024,369
Dallas	45	10,773,377
Denver	10	6,186,469
Detroit	125	9,962,311
El Paso	9	1,279,350
Honolulu	7	1,427,538
Houston	66	8,633,769
Indianapolis	56	6,666,818
Jackson	16	2,384,100
Jacksonville	19	5,234,632
Kansas City	60	6,030,223
Knoxville	10	2,621,128
Las Vegas	39	2,998,039
Little Rock	14	3,004,279

Click on Thumbnail to jump to table in Appendix

Federal Table 3A, download Excel

## **Bureau of Alcohol, Tobacco, Firearms and Explosives (ATF)**

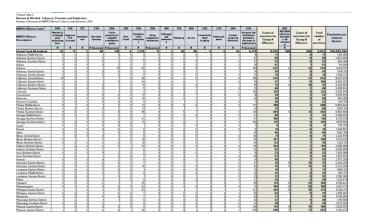
This section provides federal data in the form of the number of arrestees by the ATF within judicial districts.

#### **Federal Table 4**

#### **ATF Number of Arrestees**

by NIBRS Offense Code

by Judicial District, 2017



Click on Thumbnail above to jump to table in Appendix

Federal Table 4, download Excel

## **United States Marshals Service (USMS)**

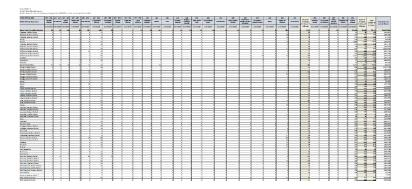
This section provides federal data in the form of the number of arrestees by the USMS within judicial districts. The data are divided between two tables, one for arrests from federally-issued warrants and one for arrests from state-issued warrants.

#### **Federal Table 5**

### **USMS Number of Arrestees from Federally-Issued Warrants**

by NIBRS Offense Code

by Judicial District, 2017



Click on Thumbnail above to jump to table in Appendix

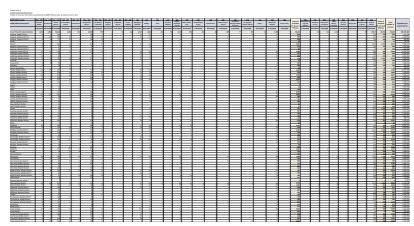
Federal Table 5, download Excel

#### **Federal Table 6**

#### **USMS Number of Arrestees from State-Issued Warrants**

by NIBRS Offense Code

by Judicial District, 2017



Click on Thumbnail above to jump to table in Appendix

Federal Table 6, download Excel

## U.S. Department of Justice, Office of the Inspector General (DOJ OIG)

This section provides federal data in the form of the number of arrestees by the DOJ OIG within judicial districts.

# Federal Table 7 DOJ OIG Number of Arrestees

by NIBRS Offense Code by Judicial District, 2017

NIBRS Offense Code	11A - 11D	13A - 13C	23A - 23H	26A - 26E	35A - 35B	36A - 36B	250	270	280	210	510		902			
NIBITS Offense Description	Sex offenses	Assult offenses	Larceny/theft offenses	Fraud offenses	Drug/narcotic offenses	Sex offenses, nonforcible	Counterfeitin g/forgery	Embezziement # Arrested	Stolen property offenses	Destruction/damage /vandalism of property # Arrested	Bribery	Count of arrestees for Group A Offenses	All other offenses (includes all alcohol & tobacco offenses) # Arrested	Count of arrestees for Group B Offenses	Total number of arrestees	Population per Judicial District
Grand Total All Judicial Districts	# Arrested	# Arrested	# Arrested	# Arrested	# Arrested		# Arrested	# Arrested	N AFTERED	# Arrested	# Arrested	88	# Arrested	15	103	329,376.00
Alabama, Middle District	10	-	-	- 20	- 12	-	-	- 2	-		32	- 80	15	- 15	103	1.151.8
Alabama, Northern District		0	-	-	- 0	-	0	0	,		,	- :			- :	2.878.0
Alabama, Northern District			-	-	- 0	- 0	0		,		-	1				2,878,08
Alaska		- 0			-	-		0	-		-	-				739.7
Arizona		- 0		2	- 0	-	- 0	0	-	-	- 0		-			7.016.2
Arizona Arkansas, Eastern District		- 0	-	2	- 0	1	0		1		1 1		- 1	1	- 6	7,016,2
Arkansas, Eastern District Arkansas, Western District		- 0			- 0	-	0				-		-		- 0	1,841,4
				-						-		0			0	1,362,6
California, Central District		-	-	3	- 0	- 0				-	- 0	4	- 0		4	19,520,31 8,094.41
California, Eastern District		0	- 0	- 0	1 0		0	0			- 0	- 1	0		- 1	8,094,41 8,401,31
California, Northern District California, Southern District		0		- 0	- 0	- 0			-		- 0	- 1	- 0		- 1	8,401,30 3,520,5
Colorado			_	-			0	0				1	0			5,607.1
Connecticut		- 0		-			0			-		0			0	3,588.1
									,	-					0	
Delaware District of Columbia		- 0			- 0	- 0	0	0			- 0		- 0			961,91 693.91
District of Columbia Florida, Middle District				1		- 0	0				- 0	- 1	0		- 1	12.117.4
Florida, Middle District Florida, Northern District		- 0			- 0	-	0	0	-		1	1	- 0		- 1	12,117,4
		- 0		-	- 0	-					-					
Florida, Southern District		- 0	-	-		- 1					- 0	2	- 0		2	7,008,1
Georgia, Middle District				0	- 0	- 0	0	0			- 0		0			2,011,1
Georgia, Northern District		2		0	- 0	- 0	0	0				2	- 1	1	3	6,831,4
Georgia, Southern District					1	- 0		_			3	4			4	1,586,7
Guam <sup>1</sup>	0	0	0	0	0	0	0	0			0	0	0	0	0	159,3
Hawaii		0		1		0	0	0			0	1	0	0	1	1,427,5
Idaho		0		0	0	0	0	0			0	0	0	0	0	1,716,9
Illinois, Central District	0	0	0	0	0	0	0	0			0	0	0	0	0	2,209,5
Illinois, Northern District	0	0		0	0	0	0	0			0	0	0	0	0	9,334,0
Illinois, Southern District	0	٥	0	0	0	0	0	0			0	0	0	0	0	1,258,5
Indiana, Northern District		0		0	0	0	0	0			0	0	0	0	0	2,595,1
Indiana, Southern District	٥	0		0	0	0	0	0				1	0		1	4,071,6
lows, Northern District	0	0		0	0	0	0	0			0	0	0		0	1,325,6
lows, Southern District		0			0		0	0	- 0		0	0	0		0	1,820,0
Kansas	0	0		0	0		0	0	- 0		0	0	0	0	0	2,913,1
Kentucky, Eastern District	0	0		0	1		0	0			3	4	1	1	5	2,211,2
Kentucky, Western District	0	0		0			0	0				0	0	0	0	2,242,9
Louisiana, Eastern District		0		0	- 1	0	0	0	-	1 3		2	0	0	2	1,687,3
Louisiana, Middle District		0					- 0			-		0	0		0	836.77

Click on Thumbnail above to jump to table in Appendix Federal Table 7, Download Excel

## **Federal Law Enforcement Employment Data**

# Federal Table 8 FBI Employment

by Gender, 2017

Employee	Male	Female	Total
Special agents	10,984	2,683	13,667
Professional staff	9,490	13,304	22,794
Police officers	191	37	228
TOTAL	20,665	16,024	36,689

Federal Table 8, download Excel

# Federal Table 9 ATF Employment

by Gender, 2017

Employee	Male	Female	Total
Special agents	2,248	358	2,606
Professional staff	1,213	1,277	2,490
Police officers	0	0	0
TOTAL	3,461	1,635	5,096

Federal Table 9, download Excel

# Federal Table 10 USMS Employment

by Gender, 2017

Employee	Male	Female	Total
Special agents	3,443	359	3,802
Professional staff	497	890	1,387
Police officers	0	0	0
TOTAL	3,940	1,249	5,189

Federal Table 10, download Excel

## Federal Table 11 DOJ OIG Employment

by Gender, 2017

Employee	Male	Female	Total
Special agents	94	19	113
Professional staff	162	192	354
Police officers	0	0	0
TOTAL	256	211	467

Federal Table 11, download Excel

## **Data Declarations and Methodology**

#### **Federal Table 1**

#### Offenses Known to Law Enforcement

by Federal Agency, 2017

#### **Data Declaration**

The FBI collects these data through the Uniform Crime Reporting (UCR) Program.

#### Important note about rape data

In 2013, the UCR Program initiated the collection of rape data under a revised definition and removed the term "forcible" from the offense name. The UCR Program now defines rape as follows:

Rape (revised definition): Penetration, no matter how slight, of the vagina or anus with any body part or object, or oral penetration by a sex organ of another person, without the consent of the victim. (This includes the offenses of rape, sodomy, and sexual assault with an object as converted from data submitted via the National Incident-Based Reporting System).

Rape (legacy definition): The carnal knowledge of a female forcibly and against her will.

#### **General comment**

This table provides the volume of violent crime (murder and nonnegligent manslaughter, rape, robbery, and aggravated assault) and property crime (burglary, larceny-theft, and motor vehicle theft) as reported by federal law enforcement agencies that contributed data to the UCR Program. (Note: Arson is not included in the property crime total in this table; however, complete arson data were provided and appear in the arson column.)

#### Caution against ranking

Readers should take into consideration relevant factors in addition to an agency's crime statistics when making any valid comparisons of crime among different agencies or locales. *UCR Statistics: Their Proper Use* provides more details.

#### Methodology

The data used in creating this table are from federal agencies submitting 12 months of complete offense data for 2017.

The UCR Program publishes arson data only when an agency reports it for all 12 months of the calendar year.

When the UCR Program determines an agency's data collection methodology does not comply with national UCR guidelines, the figure(s) for that agency's offense(s) will not be included in the table, and the discrepancy will be explained in a footnote.

#### **Federal Table 2**

#### **Full-time Law Enforcement Employees**

by Federal Agency, 2017

#### **Data Declaration**

The FBI collects these data through the Uniform Crime Reporting (UCR) Program.

#### **General comment**

This table provides the total number of law enforcement employees, total officers, and total civilians employed by participating federal agencies.

#### Methodology

The information in this table is derived from law enforcement employee counts (as of October 31, 2017) submitted by participating agencies.

The UCR Program defines law enforcement officers as individuals who ordinarily carry a firearm and a badge, have full arrest powers, and are paid from governmental funds set aside specifically to pay sworn law enforcement.

Civilian employees include full-time agency personnel such as clerks, radio dispatchers, meter attendants, stenographers, jailers, correctional officers, and mechanics.

#### **Federal Table 3**

#### **FBI Number of Arrestees**

by NIBRS Offense Code

by FBI Field Office, 2017

#### **Data Declaration**

The FBI collected these arrest data from the FBI's internal case-management system.

#### **General Comment**

This table provides the arrests by FBI field offices for violations of sections of the U.S. Code.

#### Methodology

The data used in creating this table are from the arrest information reported as accomplishments in the FBI's internal case-management system. Data were not included for arrests made in joint investigations with other agencies when local or state codes were used nor for human trafficking cases when a different provision of the U.S. Code was used for the basis of arrest.

These data include arrests by the FBI for the following:

#### **09A – 09C Homicide Arrests**

Title	Section
Title 18 USC	1111 – Murder
Title 18 USC	1112 – Manslaughter
Title 18 USC	1114 – Protection of officers and employees of the United States
Title 18 USC	1512(a)(1)(A) – Tampering with a witness, victim, or an informant

#### 11A – 11D Sex Offense Arrests

Title	Section
Title 18 USC	2241 – Aggravated sexual abuse
Title 18 USC	2242 – Sexual abuse
Title 18 USC	2243 – Sexual abuse of a minor or ward
Title 18 USC	2244 – Abusive sexual contact
Title 18 USC	2251 – Sexual exploitation of children

#### 13A – 13C Assault Arrests

Title	Section
Title 18 USC	111 – Assaulting, resisting, or impeding certain officers or employees
Title 18 USC	113 – Assaults within maritime and territorial jurisdiction
Title 18 USC	115 – Influencing, impeding, or retaliating against a Federal official by
	threatening or injuring a family member
Title 18 USC	117 – Domestic assault by an habitual offender
Title 18 USC	844(e) – Whoever, through the use of mail, telephone, telegraph, or other
	instrument of interstate or foreign commerce willfully makes any threat
Title 18 USC	871 – Threats against President and successors to the President
Title 18 USC	876 – Mailing threatening communications
Title 18 USC	1503 – Influencing or injuring officer or juror generally
Title 18 USC	1512 – Tampering with a witness, victim, or an informant
Title 26 USC	7212 – Attempts to interfere with administration of internal revenue laws
Title 49 USC	46504 – Interference with flight crew members and attendants

#### 23A – 23H Larceny and Theft Arrests

Title	Section
Title 18 USC	1167 – Theft from gaming establishments on Indian lands
Title 18 USC	1708 – Theft or receipt of stolen mail matter generally
Title 18 USC	1832 – Theft of trade secrets

### 26A - 26E Fraud Arrests

Title	Section
Title 7 USC	2024 – Unauthorized use, transfer, acquisition, alteration, or possession of
	benefits
Title 8 USC	1325(c) – Improper entry by alien; marriage fraud
Title 13 USC	305 – Unlawful export information activities

Title 15 USC	78 – Violation of consumer credit protection
Title 15 USC	78j – Manipulative and deceptive devices
Title 17 USC	506 – Copyright infringements and remedies
Title 18 USC	35 – Imparting or conveying false information
Title 18 USC	152 – Concealment of assets; false oaths and claims; bribery
Title 18 USC	157 – Bankruptcy fraud
Title 18 USC	225 – Continuing financial crimes enterprise
Title 18 USC	286 – Conspiracy to defraud the Government with respect to claims
Title 18 USC	287 – False, fictitious or fraudulent claims
Title 18 USC	669 – Theft or embezzlement in a connection with health care
Title 18 USC	911 – Citizen of the United States
Title 18 USC	912 – Officer or employee of the United States
Title 18 USC	1001 – Statements of entries especially fraud and false statements
Title 18 USC	1005 – Bank entries, reports and transactions
Title 18 USC	1006 – Federal credit institutions entries, reports and transactions
Title 18 USC	1007 – Federal Deposit Insurance Corporation transactions
Title 18 USC	1014 – Loan and credit applications generally; renewals and discounts; crop
	insurance
Title 18 USC	1015 – Naturalization, citizenship or alien registry
Title 18 USC	1023 – Insufficient delivery of money or property for military or naval service
Title 18 USC	1024 – Purchase or receipt of military, naval, or veteran's facilities property
Title 18 USC	1028 – Fraud and related activity in connection with identification documents,
	authentication features, and information
Title 18 USC	1029 – Fraud and related activity in connection with access devices
Title 18 USC	1030 – Fraud and related activity in connection with computers
Title 18 USC	1031 – Major fraud against the United States
Title 18 USC	1033 – Crimes by or affecting person engaged in the business of insurance
	whose activities affect interstate commerce
Title 18 USC	1035 – False statements relating to health care
Title 18 USC	1038 – False information and hoaxes
Title 18 USC	1341 – Frauds and swindles
Title 18 USC	1342 – Fictitious name or address
Title 18 USC	1343 – Fraud by wire, radio, or television
Title 18 USC	1344 – Bank fraud
Title 18 USC	1346 – Definition of "scheme or artifice to defraud"
Title 18 USC	1347 – Healthcare fraud
Title 18 USC	1348 – Securities and commodities fraud
Title 18 USC	1518 – Obstruction of criminal investigations of health care offenses
Title 18 USC	1521 – Retaliating against a Federal judge or Federal law enforcement officer by
	false claim or slander of title
Title 18 USC	1542 – False statement in application and use of passport
Title 26 USC	7206 – Fraud and false statements
Title 31 USC	5324 – Structuring transactions to evade reporting requirement prohibited
Title 42 USC	408 – Social Security fraud
Title 42 USC	1320 – Criminal penalties for acts involving Federal health care programs

## 35A – 35 B Drug and Narcotics Arrests

Title	Section
ritie	Section

Title 21 USC 801 – Congressional findings and declarations: controlled substances

Title 21 USC	824 – Denial, revocation, or suspension of registration to manufacture, distribute, or dispense a controlled substance
Title 21 USC	841 – Prohibited acts to manufacture, distribute, or dispense, or possess with intent to manufacture, distribute, or dispense, a controlled substance
Title 21 USC	842 – Prohibited acts for any person who is a registrant to distribute or dispense a controlled substance not authorized by his registration to another registrant or other authorized person or to manufacture a controlled substance not authorized by his registration
Title 21 USC	843 – Prohibited act to use in the course of the manufacture, distribution, or dispensing of a controlled substance, or to use for the purpose of acquiring or obtaining a controlled substance
Title 21 USC	844 – Penalties for any person knowingly or intentionally to possess a controlled substance unless such substance was obtained directly, or pursuant to a valid prescription
Title 21 USC	848 – Continuing criminal enterprise drug abuse prevention and control
Title 21 USC	853 – Criminal forfeitures drug abuse prevention and control
Title 21 USC	856 – Maintaining drug-involved premises
Title 21 USC	859 – Distribution to persons under age twenty-one
Title 21 USC	860 – Distribution or manufacturing in or near schools and colleges
Title 21 USC	861 – Employment or use of persons under 18 years of age in drug operations
Title 21 USC	863 – Drug paraphernalia
Title 21 USC	864 – Anhydrous ammonia
Title 21 USC	881 – Forfeitures drug abuse prevention and control
Title 21 USC	952 – Importation of controlled substances
Title 21 USC	959 – Possession, manufacture, or distribution of controlled substance
Title 21 USC	960 – Unlawful for any person to knowingly or intentionally import or export a controlled substance
Title 46 USC	70503 – While on board a covered vessel, an individual may not knowingly or intentionally manufacture or distribute, or possess with intent to manufacture or distribute, a controlled substance
Title 46 USC	70506 – A person shall be punished under the Comprehensive Drug Abuse Prevention and Control Act of 1970

## 39A – 39D Gambling Offenses Arrests

Title	Section
Title 18 USC	1084 – Transmission of wagering information
Title 18 USC	1955 – Prohibition of illegal gambling business

## 64A – 64B Human Trafficking Arrests

Title	Section
Title 18 USC	1351 – Fraud in foreign labor contracting
Title 18 USC	1584 – Sale into involuntary servitude
Title 18 USC	1589 – Forced labor
Title 18 USC	1590 – Trafficking with respect to peonage, slavery, involuntary servitude, or
	forced labor
Title 18 USC	1591 – Sex trafficking of children or by force, fraud, or coercion
Title 18 USC	1592 – Unlawful conduct with respect to documents in furtherance of
	trafficking, peonage, slavery, involuntary servitude, or forced labor

Title 18 USC	1593 – Mandatory restitution
Title 18 USC	1594 – General provisions
Title 18 USC	2251 – Sexual exploitation of children
Title 18 USC	2251A – Selling or buying children
Title 18 USC	2421 – Transportation generally
Title 18 USC	2422 – Coercion and enticement
Title 18 USC	2423 – Transportation of minors
Title 18 USC	2425 – Use of interstate facilities to transmit information about a minor

## **100 Kidnapping and Abduction Arrests**

Title	Section
Title 18 USC	1201 – Kidnapping
Title 18 USC	1203 – Hostage taking
Title 18 USC	1204 – International parental kidnapping

## **120 Robbery Arrests**

Title	Section
Title 18 USC	2111 – Special maritime and territorial jurisdiction
Title 18 USC	2112 – Personal property of the United States
Title 18 USC	2113 – Bank robbery and incidental crimes

#### 210 Extortion and Blackmail Arrests

Title	Section
ritie	Section

Title 18 USC 872 – Extortion by officers or employers of the United States

## **250 Counterfeiting and Forgery Arrests**

Title	Section
Title 18 USC	21 – Stolen or counterfeit nature of property for certain crimes
Title 18 USC	472 – Uttering counterfeit obligations or securities
Title 18 USC	498 – Military or naval discharge certificates
Title 18 USC	500 – Money orders
Title 18 USC	505 – Seals of courts; signatures of judges or court officers
Title 18 USC	510 – Forging endorsements on Treasury checks or bonds or securities of the
	United States
Title 18 USC	514 – Fictitious obligations
Title 18 USC	642 – Tools and materials for counterfeiting purposes
Title 18 USC	892 – Making extortionate extensions of credit
Title 18 USC	893 – Financing extortionate extensions of credit
Title 18 USC	894 – Collection of extensions of credit by extortionate means
Title 18 USC	1010 – Department of Housing and Urban Development and Federal Housing
	Administration transactions
Title 18 USC	1543 – Forgery or false use of passport
Title 18 USC	1546 – Fraud and misuse of visas, permits, and other documents
Title 18 USC	2320 – Trafficking in counterfeit goods or services

#### **270 Embezzlement Arrests**

Title	Section
Title 18 USC	153 – Embezzlement against estate
Title 18 USC	641 – Public money, property or records
Title 18 USC	656 – Theft, embezzlement, or misapplication by bank officer or employee
Title 18 USC	657 – Lending, credit and insurance institutions
Title 18 USC	659 – Interstate of foreign shipments by carrier; State prosecutions
Title 18 USC	1163 – Embezzlement and theft from Indian tribal organizations
Title 18 USC	1168 – Theft by officers or employees of gaming establishments on Indian lands

## **280 Stolen Property Arrests**

Title	Section
Title 18 USC	661 – Within special maritime and territorial jurisdiction
Title 18 USC	2312 – Transportation of stolen vehicles
Title 18 USC	2313 – Sale or receipt of stolen vehicles
Title 18 USC	2314 – Transportation of stolen goods, securities, moneys, fraudulent State tax
	stamps, or articles used in counterfeiting
Title 18 USC	2315 – Sale or receipt of stolen goods, securities, moneys, or fraudulent State
	tax stamps

## 290 Destruction, Damage, and Vandalism of Property Arrests

Title	Section
Title 18 USC	33 – Destruction of motor vehicles or motor vehicle facilities
Title 18 USC	1361 – Government property or contracts
Title 18 USC	1366 – Destruction of energy facility
Title 18 USC 1512(c) – Whoever corruptly alters, destroys, mutilates, or conceals	
	document, or other object, or attempts to do so, with the intent to impair the
	object's integrity or availability for use in an official proceeding
Title 18 USC	1703 – Delay or destruction of mail or newspapers
Title 18 USC	1705 – Destruction of letter boxes or mail
Title 18 USC	1857 – Fences destroyed; livestock entering
Title 18 USC	2232 – Destruction or removal of property to prevent seizure

## **370 Pornography and Obscene Material Arrests**

Title	Section
Title 18 USC	1460 – Possession with intent to sell, and sale, of obscene matter on Federal property
Title 18 USC	1468 – Distributing obscene material by cable or subscription television
Title 18 USC	1470 – Transfer of obscene material to minors
Title 18 USC	2252 – Certain activities relating to material involving the sexual exploitation of minors
Title 18 USC	2252A – Activities relating to material constituting or containing child pornography

Title 18 USC 2260 – Production of sexually explicit depictions of a minor for importation into

the United States

Title 47 USC 223 – Obscene or harassing telephone calls in the District of Columbia or in

interstate or foreign communications

## **510 Bribery Arrests**

Title	Section
Title 18 USC	201 – Bribery of public officials and witnesses
Title 18 USC	203 – Compensation to Members of Congress, officers, and others in matters
	affecting the Government
Title 18 USC	208 – Acts affecting a personal financial interest
Title 18 USC	209 – Salary of Government officials and employees payable only by United
	States
Title 18 USC	211 – Acceptance or solicitation to obtain appointive public office
Title 18 USC	212 – Offer of loan or gratuity to financial institution examiner
Title 18 USC	224 – Bribery in sporting events
Title 18 USC	1510 – Obstruction of criminal investigation

### **520 Weapon Law Arrests**

Title	Section
Title 18 USC	831 – Prohibited transactions involving nuclear materials
Title 18 USC	841 – "Person" means any individual, corporation, company, association, firm,
	partnership, society, or joint stock company
Title 18 USC	842 – Unlawful acts in explosive materials
Title 18 USC	843 – Licenses and user permits in explosive materials
Title 18 USC	844 – Penalties in explosive materials
Title 18 USC	846 – Additional powers of the Attorney General in explosive materials
Title 18 USC	921 – The term "firearm" means (A) any weapon (including a starter gun) which
	will or is designed to or may readily be converted to expel a projectile by the
	action of an explosive; (B) the frame or receiver of any such weapon; (C) any
	firearm muffler or firearm silencer; or (D) any destructive device
Title 18 USC	922(a) – Unlawful for any person, other than a licensed importer, licensed
	manufacturer, licensed dealer, or licensed collector to transport into or receive
	in the State where he resides
Title 18 USC	922(c) – A licensed importer, licensed manufacturer, or licensed dealer may sell
	a firearm to a person who does not appear in person at the license's business
<b>-</b> 1.1. 10.1100	premise' only if transferee submits a sworn statement
Title 18 USC	922(d) – Unlawful for any person to sell or otherwise dispose of a firearm or
	ammunition to any person knowing or having reasonable cause to believe that
	a person under indictment, a fugitive from justice, unlawful user of or addicted
	to a controlled substance, has been adjudicated as a mental defective or
	committed to a mental institution, is illegally in the United States, discharged
	from the Armed Forces under dishonorable conditions, has renounced his
	citizenship, subject to a court order that restrains such person from harassing, stalking or threatening an intimate partner, and has been convicted in any court
	of a misdemeanor crime of domestic violence
Title 18 USC	922(f) – It shall be unlawful for any common or contract carrier to transport or
THE TO USC	deliver in interstate or foreign commerce any firearm or ammunition with
	deliver in interstate of foreign commerce any meanin or animalition with

	knowledge or reasonable cause to believe that the shipment, transportation, or receipt thereof would be in violation of the provisions of this chapter
Title 18 USC	922(g) – Unlawful for any person who has been convicted in any court of, a crime punishable by imprisonment for a term exceeding one year
Title 18 USC	922(i) – It shall be unlawful for any person to transport or ship in interstate or foreign commerce, any stolen firearm or stolen ammunition, knowing or having reasonable cause to believe that the firearm or ammunition was stolen
Title 18 USC	922(j) – It shall be unlawful for any person to receive, possess, conceal, store, barter, sell, or dispose of any stolen firearm or stolen ammunition, or pledge or accept as security for a loan any stolen firearm or stolen ammunition
Title 18 USC	922(k) – It shall be unlawful for any person knowingly to transport, ship, or receive, in interstate or foreign commerce, any firearm which has had the importer's or manufacturer's serial number removed, obliterated, altered
Title 18 USC	922(n) – It shall be unlawful for any person who is under indictment for a crime punishable by imprisonment for a term exceeding one year to ship or transport in interstate or foreign commerce
Title 18 USC	922(o) – It shall be unlawful for any person to transfer or possess a machine gun
Title 18 USC	922(q)(2)(A) – It shall be unlawful for any individual knowingly to possess a firearm that has moved in or that otherwise affects interstate or foreign commerce at a place that the individual knows, or has reasonable cause to believe, is a school zone
Title 18 USC	922(u) – It shall be unlawful for a person to steal or unlawfully take or carry away from the person or the premises of a person who is licensed to engage in the business or importing, manufacturing, or dealing in firearms, any firearm in the licensee's business inventory that has been shipped or transported in interstate or foreign commerce
Title 18 USC	923 – Licensing
Title 18 USC	924 – Penalties
Title 18 USC	926 – Rules and regulations
Title 18 USC	930 – Possession of firearms and dangerous weapons in Federal facilities
Title 26 USC	5861 – Prohibited acts under machine guns, etc.
Title 26 USC	5861(d) – To receive or possess a firearm which is not registered to him in the National Firearms Registration and Transfer Record
Title 26 USC	5861(f) – To make a firearm in violation of the provisions
Title 26 USC	5861(i) – To receive or possess a firearm which is not identified by a serial number as required
Title 49 USC	46505 – Carrying a weapon or explosive on an aircraft

#### **720** Animal Cruelty Arrests

Title Section

Title 7 USC 2156 – Animal fighting venture prohibition

Title 18 USC 41 – Hunting, fishing, trapping; disturbance or injury on wildlife refuges

Title 18 USC 49 – Enforcement of animal fighting prohibitions

### 90J Trespass of Real Property

Title Section

Title 18 USC 1382 – Entering military, naval, or Coast Guard property

Title 18 USC 2199 – Stowaways on vessels or aircraft

## 90Z All Other Offenses Arrests

Title	Section	
Title 8 USC	1202 – Application for visas	
Title 8 USC	1227 – Deportable aliens	
Title 8 USC	1228 – Expedited removal of aliens convicted of committing aggravated	
	felonies	
Title 8 USC	1229 – Initiation of removal proceedings	
Title 8 USC	1231 – Detention and removal of aliens ordered removed	
Title 8 USC	1240 – Proceedings to determine removability of aliens in the United States	
Title 8 USC	1324 – Bringing in and harboring certain aliens	
Title 8 USC	1325 – Improper entry by alien	
Title 8 USC	1326 – Reentry of removed aliens	
Title 8 USC	1327 – Aiding or assisting certain aliens to enter	
Title 18 USC	3 – Accessory after the fact	
Title 18 USC	4 – Misprision of felony	
Title 18 USC	13 – Laws of States adopted for areas within Federal jurisdiction	
Title 18 USC	39 – Traffic signal preemption transmitters	
Title 18 USC	39A – Aiming a laser pointer at an aircraft	
Title 18 USC	42 – Importation or shipment or injurious mammals, birds, fish (including	
	mollusks and crustacea), amphibia, and reptiles; permits, specimens for	
	museums; regulations	
Title 18 USC	175 – Prohibitions with respect to biological weapons	
Title 18 USC	231 – Civil disorders	
Title 18 USC	241 – Conspiracy against rights	
Title 18 USC	242 – Deprivation of rights under the color of law	
Title 18 USC	245 – Federally protected activities	
Title 18 USC	249 – Hate crime acts	
Title 18 USC	371 – Conspiracy to commit offense or to defraud United States	
Title 18 USC	373 – Solicitation to commit a crime of violence	
Title 18 USC	401 – Power of court	
Title 18 USC	513 – Securities of the States and private entities	
Title 18 USC	543 – Entry of goods for less than legal duty	
Title 18 USC	545 – Smuggling goods into the United States	
Title 18 USC	554 – Smuggling goods from the United States	
Title 18 USC	751 – Prisoners in custody of institution or officer	
Title 18 USC	752 – Instigating or assisting escape	
Title 18 USC	755 – Officer permitting escape	
Title 18 USC	758 – High speed flight from immigration checkpoint	
Title 18 USC	794 – Gathering or delivering defense information to aid foreign government	
Title 18 USC	931 – Prohibition on purchase, ownership, or possession of body armor by	
	violent felons	
Title 18 USC	960 – Expedition against friendly nation	
Title 18 USC	962 – Arming vessel against friendly nation	
Title 18 USC	981 – Civil forfeiture	
Title 18 USC	1071 – Concealing person from arrest	
Title 18 USC	1073 – Flight to avoid prosecution or giving testimony	
Title 18 USC	1074 – Flight to avoid prosecution for damaging or destroying any building or	
	other real or personal property	
Title 18 USC	1349 – Attempt and conspiracy	
Title 18 USC	1365 – Tampering with consumer products	

Title 18 USC	1425 – Procurement of citizenship or naturalization unlawfully
Title 18 USC	1427 – Sale of naturalization or citizenship papers
Title 18 USC	1510 – Obstruction of criminal investigations
Title 18 USC	1512 – Tampering with a witness, victim, or an informant
Title 18 USC	1517 – Obstructing examination of financial institution
Title 18 USC	1518 – Obstruction of criminal investigations of health care offenses
Title 18 USC	1519 – Destruction, alteration, or falsification of records in Federal
	investigations and bankruptcy
Title 18 USC	1621 – Perjury generally
Title 18 USC	1623 – False declarations before grand jury or court
Title 18 USC	1702 – Obstruction of correspondence
Title 18 USC	1703 – Delay or destruction of mail or newspapers
Title 18 USC	1716 – Injurious articles as nonmailable
Title 18 USC	1791 – Providing or possessing contraband in prison
Title 18 USC	1831 – Economic espionage
Title 18 USC	1851 – Coal depredations
Title 18 USC	1856 – Fires left unattended and unextinguished
Title 18 USC	1859 – Surveys interrupted
Title 18 USC	1903 – Speculation in stocks or commodities affecting crop insurance
Title 18 USC	1905 – Disclosure of confidential information generally
Title 18 USC	1951 – Interference with commerce by threats or violence
Title 18 USC	1952 – Interstate and foreign travel or transportation in aid of racketeering enterprises
Title 18 USC	1956 – Laundering of monetary instruments
Title 18 USC	1957 – Engaging in monetary transactions in property derived from specified
Title 18 03C	unlawful activity
Title 18 USC	1958 – Use of interstate commerce facilities in the commission of murder-for-hire
Title 18 USC	1959 – Violent crimes in aid of racketeering activity
Title 18 USC	1960 – Prohibition of unlicensed money transmitting businesses
Title 18 USC	1962 – Prohibited activities under Racketeer Organizations
Title 18 USC	1992 – Terrorist attaches and other violence against railroad carriers and
11110 10 000	against mass transportation systems on land, on water, or through the air
Title 18 USC	2191 – Cruelty to seamen
Title 18 USC	2250 – Failure to register as a sex offender
Title 18 USC	2253 – Criminal forfeiture under Sexual Exploitation of Children
Title 18 USC	2261 – Interstate domestic violence
Title 18 USC	2262 – Interstate violation of protection order
Title 18 USC	2319 – Criminal infringement of a copyright
Title 18 USC	2332 – Criminal penalties for terrorism
Title 18 USC	2332A – Use of weapons of mass destruction
Title 18 USC	2332F – Bombings of places of public use, government facilities, public
	transportation systems and infrastructure facilities
Title 18 USC	2339 – Harboring or concealing terrorists
Title 18 USC	2339B – Providing material support or resources to designated foreign terrorist
	organizations
Title 18 USC	2339D – Receiving military-type training from a foreign terrorist organization
Title 18 USC	2342 – Unlawful acts for trafficking in contraband cigarettes and smokeless
	tobacco
Title 18 USC	2511 – Interception and disclosure of wire, oral, or electronic communications
	prohibited

Title 18 USC	2516 – Authorization for interception of wire, oral, or electronic communications
Title 18 USC	2522 – Enforcement of the Communications Assistance for Law Enforcement Act
Title 18 USC	2702 – Voluntary disclosures of customer communications or records
Title 18 USC	2703 – Required disclosure of customer communications or records
Title 18 USC	3103 – Grounds for issuing search warrant
Title 18 USC	3102 – Authority to issue search warrant
Title 18 USC	3146 – Penalty for failure to appear
Title 18 USC	3147 – Penalty for an offense committed while on release
Title 18 USC	3148 – Sanctions for violation of a release condition
Title 18 USC	3182 – Fugitives from State or Territory to State, District, or Territory
Title 18 USC	3184 – Fugitives from foreign country to United States
Title 18 USC	3290 – Fugitives from justice
Title 18 USC	3606 – Arrest and return of a probationer
Title 21 USC	846 – Attempt and conspiracy under Drug Abuse Prevention and Control
Title 21 USC	881 – Forfeitures under Drug Abuse and Prevention and Control
Title 21 USC	963 – Attempt and conspiracy under Drug Abuse Prevention and Control
Title 22 USC	2778 – Control of arms exports and imports
Title 26 USC	5681 – Penalty relating to signs
Title 26 USC	5822 – Making of a firearm under Internal Revenue Code
Title 26 USC	7201 – Attempt to evade or defeat tax
Title 26 USC	7202 – Willful failure to collect or pay over tax
Title 26 USC	7203 – Willful failure to file return, supply information, or pay tax
Title 29 USC	186 – Restrictions on financial transactions
Title 29 USC	501 – Fiduciary responsibility of officers or labor organizations
Title 31 USC	5313 – Reports on domestic coins and currency transactions
Title 31 USC	5324 – Structuring transactions to evade reporting requirement prohibited
Title 31 USC	5332 – Bulk cash smuggling into or out of the United States
Title 49 USC	46314 – Entering aircraft or airport area in violation of security requirements

#### **Population estimation**

For the 2017 population estimates used in this table, the FBI computed individual rates of growth from one year to the next for every city/town and county using 2010 decennial population counts and 2011 through 2016 population estimates from the U.S. Census Bureau. Each agency's rates of growth were averaged; that average was then applied and added to its 2016 census population estimate to derive the agency's 2017 population estimate.

#### **Federal Table 3A**

## **FBI Number of Arrestees for Child Exploitation**

by FBI Field Office, 2017

#### **Data Declaration**

The FBI collected these arrest data from the FBI's internal case-management system.

#### **General Comment**

This table provides the arrests by FBI field offices for violations of sections of the U.S. Code.

NOTE: This supplementary table was created because of the general interest in the topic of child exploitation. Data in this table were extracted from Table 3, FBI Arrests. These child exploitation data were isolated from the offenses of Kidnapping and Abduction, Pornography and Obscene Material, Sex Offenses, and Human Trafficking in the larger Table 3.

#### Methodology

Data were not included for arrests made in a joint investigation with other agencies when a local or state code was used nor for human trafficking cases when a different provision of the U.S. Code was used for the basis of arrest.

The data used in creating this table are from the arrest information reported as accomplishments in the FBI's internal case-management system. These data include arrests by the FBI or task forces for the following:

#### **Child Exploitation Arrests**

Title	Section
Title 18 USC	1204 – International parental kidnapping
Title 18 USC	1462 – Importation or transportation of obscene matters
Title 18 USC	1466 – Engaging in the business of selling or transferring obscene matter
Title 18 USC	1466A – Obscene visual representations of the sexual abuse of children
Title 18 USC	1470 – Transfer of obscene material to minors
Title 18 USC	2241 – Aggravated sexual abuse
Title 18 USC	2242 – Sexual abuse
Title 18 USC	2243 – Sexual abuse of a minor or ward
Title 18 USC	2251 – Sexual exploitation of children
Title 18 USC	2252 – Certain activities relating to material involving the sexual exploitation of
	minors
Title 18 USC	2260 – Production of sexually explicit depictions of a minor for importation into
	the United States
Title 18 USC	2421 – Transportation generally
Title 18 USC	2422 – Coercion and enticement
Title 18 USC	2423 – Transportation of minors

#### **Population estimation**

For the 2017 population estimates used in this table, the FBI computed individual rates of growth from one year to the next for every city/town and county using 2010 decennial population counts and 2011 through 2016 population estimates from the U.S. Census Bureau. Each agency's rates of growth were averaged; that average was then applied and added to its 2016 census population estimate to derive the agency's 2017 population estimate.

#### **Federal Table 4**

#### **ATF Number of Arrestees**

by NIBRS Offense Code

by Judicial District, 2017

#### **Data Declaration**

The ATF collected these arrest data from the ATF internal case-management system.

#### **General Comment**

This table provides the number of defendants arrested in Calendar Year 2017 for an offense charged in State or Federal Court related to an ATF investigation. The data is grouped by the federal judicial district where the charges were recommended for prosecution—the actual criminal offense(s) being charged may have occurred in the same, another, or multiple judicial district(s). Many ATF defendants were arrested for more than one criminal offense. However, in compliance with National Incident Based Reporting System (NIBRS) requirements, this data reports the number of distinct defendants arrested and counts them only once in "the most serious offense category" as determined by ATF.

#### Methodology

The data used in creating this table are from the arrest information reported as accomplishments in the ATF's internal criminal case-management system. These data include arrests by the ATF and its task force officers where an ATF recommendation for prosecution was submitted. ATF has aligned the violations found in the offense table in its criminal case-management system to the most appropriate UCR offense code as follows:

#### **09A Homicide Offenses**

Title Section

Title 18 USC 1114 – Protection of officers and employees of the United States

#### 13A Aggravated Assault

Title	Section
Title 18 USC	111 – Assaulting, resisting, or impeding certain officers or employees
Title 18 USC	1512 – Tampering with a witness
Title 18 USC	1513 – Threatening a witness
Title 18 USC	2261A – Harassing federal witness

#### **13C Intimidation Offenses**

Title	Section
Title 18 USC	242 – Deprivation of rights under color of law
Title 18 USC	248 – Access to reproductive health care facilities
Title 18 USC	844(e) – Bomb threats

#### 23H Larceny

Title	Section
Title 18 USC	844(k) – Theft of explosives from interstate shipment
Title 18 USC	844(I) – Theft of explosives from licensee
Title 18 USC	922(u) – Theft of firearm from Federal Firearms License
Title 18 USC	924(I) – Firearms theft affecting interstate commerce
Title 18 USC	924(m) – Firearms theft from a licensee

#### **26A False Pretenses**

Title	Section
Title 18 USC	472 – Fraud-uttering counterfeit obligations/securities
Title 18 USC	842(a)(2) – Falsify statements to explosives dealer
Title 18 USC	842(g) – Licensee falsified records
Title 18 USC	922(a)(6) – Falsified information when buying firearms
Title 18 USC	922(m) – Federal Firearm License omit or falsify records
Title 18 USC	924(a)(1)(A) – Cause Federal Firearm License to falsify records
Title 18 USC	1001 – False statement
Title 18 USC	1341 – Mail Fraud
Title 18 USC	1344 – Bank fraud
Title 18 USC	1956(a)(1) – Money laundering
Title 26 USC	5861(I) – Make/cause false entry on any National Firearm's Act application or record
Title 26 USC	7206 – Fraud and false statements
Title 42 USC	408(a)(7)(A) – Use of fraudulently obtained Social Security Number

#### **26E Wire Fraud**

Title	Section
Title 18 USC	1343 – Fraud by wire, radio, or television

Title 31USC 5324(a) – Structuring transaction at financial institution

#### **35A Drug/Narcotics Violations**

Title	Section
Title 21 USC	841(a)(1) – Manufacture, distribute, or possess controlled substance
Title 21 USC	841(c)(2) – Possession/distribute chemical used to manufacturer drugs
Title 21USC	844(a) – Possession of controlled substance (misdemeanor)
Title 21 USC	848(a) – Continuing criminal enterprise
Title 21 USC	860 – Possession with intent to distribute narcotics within 1,000 feet of school zone
Title 21 USC	952 – Importation of controlled substance

## **35B Drug Narcotics Equipment Violations**

Title	Section
Title 21 USC	843(a)(6) – Possession of material to make controlled substance (i.e., meth)
Title 21 USC	843(b) – Use of communication device to furtherance of drug trafficking
Title 21USC	856 – Unlawful to maintain any place for manufacturing/distrusting/using a controlled
	substance

## 100 Kidnapping/Abduction Offenses

Title	Section

Title 18 USC 1201 – Kidnapping

## **120 Robbery Offenses**

Title	Section
Title 18 USC	1951 – Interference with commerce by threats/violence/robbery (Hobbs Act)
Title 18 USC	2111 – Robbery by force, violence, or intimidation
Title 18 USC	2113 – Bank robbery
Title 18 USC	2114(a) – Robbery of mail/money/property of the United States
Title 18 USC	2119 – Car jacking

#### **200 Arson Offenses**

Title	Section
Title 18 USC	247 – Church fire activity
Title 18 USC	844(i) – Arson or attempted arson of real property
Title 18 USC	844(i) – Damage property affecting commerce
Title 18 USC	844(h)(1) – Using fire to commit felony

## **250 Counterfeiting/Forgery Offenses**

Title	Section
Title 18 USC	473 – Dealing in counterfeit obligations or securities
Title 18 USC	1546(a) – Make/possess counterfeit immigration documents
Title 18 USC	2320 – Trafficking in counterfeit goods or services

## **270 Embezzlement Offenses**

Title	Section
Title 18 USC	641 – Embezzle/steal/convert property of the United States

## **280 Stolen Property Offenses**

Title	Section
Title 18 USC	842(h) – Stolen explosives
Title 18 USC	922(i) – Transporting a stolen firearm or ammunition
Title 18 USC	922(j) – Possession of stolen firearm
Title 18 USC	2314 – Transportation of stolen goods, securities, moneys, fraudulent state tax
	stamps, or articles used in counterfeiting
Title 18 USC	2315 – Sale or receipt of stolen goods, securities, moneys, or fraudulent state tax
	stamps

## **520 Weapon Law Violation Offenses**

Title	Section
Title 18 USC	842(a)(1) – Deal explosives without license
Title 18 USC	842(a)(3) – Receive/transport without explosives permit
Title 18 USC	842(b) – Licensee distributes explosives to non-resident
Title 18 USC	842(c) – Distribute explosives without knowledge of unlawful transport

Title 18 USC	842(d) – Licensee distributes explosives to prohibited person
Title 18 USC	842(f) – Licensee failed to maintain records
Title 18 USC	842(i) – Receive/transport by prohibited person
Title 18 USC	842(j) – Explosives storage violation
Title 18 USC	842(k) – Failed to report theft/loss of explosive material
Title 18 USC	842(I) – Manufacturer plastic explosives without detection agent
Title 18 USC	842(m) – Import plastic explosives without detection agent
Title 18 USC	842(n) – Possession of plastic explosives without detection agent
Title 18 USC	842(o) – Fail to report possession of restricted explosives
Title 18 USC	842(p)(2)(A) – Distribution of information relating to explosives, destructive devices,
	and weapons of mass destructionwith intent
Title 18 USC	842(p)(2)(B) – Distribution of information relating to explosivesto any personwith
	knowledge of persons of intent
Title 18 USC	844(d) – Unlawful interstate transport of explosives
Title 18 USC	844(f) – Malicious damage to United States property
Title 18 USC	844(g) – Possession of explosives on United States property
Title 18 USC	844(h) – Used/carried during felony
Title 18 USC	844(o) – Transfer explosives for use in crime of violence or drug trafficking crime
Title 18 USC	922(a)(1)(A) – Dealing firearms without license
Title 18 USC	922(a)(2) – Federal Firearm License transfer firearm interstate to non-Federal Firearm
	License
Title 18 USC	922(a)(3) – Unlawful interstate receipt of firearms
Title 18 USC	922(a)(5) – Transfer of firearm to out-of-state resident
Title 18 USC	922(a)(9) – Unlawful for non-resident to receive a firearm unless for sporting purposes
Title 18 USC	922(b)(2) – Sale of firearms by Federal Firearm License in violation of state law
Title 18 USC	922(b)(3) – Federal Firearm License transfer firearm to out-of-state resident
Title 18 USC	922(d)(1) – Sale of firearms to felon or person under indictment
Title 18 USC	922(d)(2) – Sale of firearms to fugitive
Title 18 USC	922(d)(3) – Sale of firearms to substance abuser
Title 18 USC	922(d)(4) – Sale of firearms to mental defective
Title 18 USC	922(d)(5) – Sale of firearms to illegal alien
Title 18 USC	922(d)(5)(B) – Sale/disposition of any firearms/ammunition to any person under a non-
Title 10 03c	immigrant visa
Title 18 USC	922(d)(6) – Sale of firearms to person having dishonorable discharge
Title 18 USC	922(d)(8) – Sale of firearms to person under a restraining order
Title 18 USC	922(d)(9) – Sale of firearms to person with domestic violence conviction
Title 18 USC	922(e) – Carrier not notified of firearm shipment
Title 18 USC	922(g)(1) – Possession of firearm/ammunition by convicted felon
Title 18 USC	922(g)(2) – Possession of firearm by fugitive
Title 18 USC	922(g)(3) – Possess of forearm by drug user
Title 18 USC	922(g)(4) – Possession of firearm by mental defective
Title 18 USC	922(g)(5) – Possession of firearm by illegal alien
Title 18 USC	922(g)(5)(B) – Ship/transport to or possess/receive any firearms/ammunition by any
Title 10 03C	person under non-immigrant visa
Title 18 USC	922(g)(6) – Possession of firearm after dishonorable discharge
Title 18 USC	922(g)(7) – Possession of firearm after renouncing citizenship
Title 18 USC	922(g)(8) – Possession of firearm while under restraining order
Title 18 USC	922(g)(9) – Possession of firearm after domestic abuse charge
Title 18 USC	922(k) – Receive/ship/transport firearm with obliterated serial number
Title 18 USC	922(I) – Unlawful importation of firearms
Title 18 USC	922(n) – Receive/ship/transport firearm after indictment
THE TO OSC	322(ii) — Neceive/siiip/transport illeann after mulchilem

Title 18 USC	922(o) – Possess/transfer machinegun unlawfully
Title 18 USC	922(q) – Possess/shoot firearm in school zone
Title 18 USC	922(r) – Unlawful assembly of imported firearm parts
Title 18 USC	922(s) – Federal Firearm License sell firearm without "Brady" check
Title 18 USC	922(x)(1) – Sale of a firearm to a juvenile
Title 18 USC	922(x)(2) – Possession of a firearm by a juvenile
Title 18 USC	924(b) – Transfer firearm with intent to commit a felony
Title 18 USC	924(c) – Use of firearm in a Federal drug/violent crime
Title 18 USC	924(e) – Armed career criminal
Title 18 USC	924(g)(2) – Transfer firearm after interstate travel by individual who violates
Title 18 USC	Controlled Substance Act
Title 18 USC	924(h) – Transfer firearm to be used to commit crime of violence/drug trafficking
Title 18 USC	924(j) – Person causes death of someone through the use of a firearm while in the
	course of violating 924(c)
Title 18 USC	924(n) – Interstate travel in furtherance of 922(a)(1)(A)
Title 18 USC	924(o) – Conspire to commit an offense under 924(c)
Title 22 USC	2778 – Arms Export Control Act
Title 26 USC	5861 – Destructive device, incendiary device, and National Firearm Act violations
Title 26 USC	5861(a) – Dealing in National Firearm Act firearms without having paid special
	occupational tax
Title 26 USC	5861(b) – Receive/possess National Firearm Act firearm transferred in violation of
	chapter
Title 26 USC	5861(c) – Receive/possess National Firearm Act firearm made in violation
Title 26 USC	5861(d) – Receive/possess National Firearm Act firearm not registered in the National
	Firearm Registration and Transfer Record
Title 26 USC	5861(e) – Transfer a National Firearm Act firearm in violation
Title 26 USC	5861(f) – Manufacturing National Firearm Act weapon without paying special
	occupational tax
Title 26 USC	5861(g) – Obliterate/remove/change/alter serial number of National Firearm Act
	firearm
Title 26 USC	5861(h) – Receive/possess National Firearm Act firearm with serial number
	obliterated/altered
Title 26 USC	5861(i) – Receive/possess National Firearm Act not identified by serial number
Title 26 USC	5861(j) – Transport/deliver/receive National Firearm Act firearm in interstate
	commerce which had not been registered
Title 26 USC	5861(k) – Receive/possess National Firearm Act firearm imported in violation

## 90Z All Other Offenses

Title Title 8 USC Title 8 USC Title 15 USC Title 18 USC	Section 1325(a)(1) – Immigration violation 1326 – Re-entry into United States by removed/deported alien 376 – Violation of the Jenkins Act-tobacco 2 – Aiding and abetting 4 – Misprision of a felony 241 – Conspiracy against rights 371 – Conspiracy to commit offense against the United States 544 – Relanding of goods
Title 18 USC Title 18 USC Title 18 USC	544 – Relanding of goods 545 – Smuggling goods into the United States 554 – Smuggling goods from the United States

Title 18 USC	844(m) – Conspiracy to violate 844(h)
Title 18 USC	844(n) – Conspiracy to commit an arson/explosive violation
Title 18 USC	931 – Possession of body armor by violent felon
Title 18 USC	981 – Civil forfeiture of real or personal property
Title 18 USC	982 – Criminal forfeiture of real or personal property
Title 18 USC	1503 – Obstruction of justice
Title 18 USC	1621 – Perjury
Title 18 USC	1622 – Subornation of perjury
Title 18 USC	1623 – False declaration before Grand Jury/court
Title 18 USC	1791(a)(2) – Possessing a prohibited object in prison
Title 18 USC	1952(a) – Interstate/foreign travel in aid of racketeering
Title 18 USC	1956(h) – Conspiracy to commit money laundering
Title 18 USC	1958 – Use of interstate commerce in commission of murder for hire
Title 18 USC	1959 – Violent crimes in aid of racketeering activity
Title 18 USC	2342 – Tobacco trafficking
Title 18 USC	2343 – Tobacco trafficking
Title 18 USC	3147 – Commission of an offense while on pre-trial release
Title 18 USC	3559(c) – "Three Strikes" Law
Title 21 USC	846 – Drug conspiracy
Title 21 USC	963 – Attempt or conspiracy to import/export controlled substances
Title 26 USC	5602 – Licensed distiller defrauding the government of taxes due
Title 26 USC	5691 – Fail to pay special occupational tax

#### **Population estimation**

For the 2017 population estimates used in this table, the FBI computed individual rates of growth from one year to the next for every city/town and county using 2010 decennial population counts and 2011 through 2016 population estimates from the U.S. Census Bureau. Each agency's rates of growth were averaged; that average was then applied and added to its 2016 census population estimate to derive the agency's 2017 population estimate. The U.S. Census Bureau does not provide estimates for Guam, Northern Mariana Islands, and the U.S. Virgin Islands; for these locations, the actual 2010 decennial population counts are used.

#### Federal Tables 5 & 6

USMS Number of Arrestees from Federally-Issued Warrants USMS Number of Arrestees from State-Issued Warrants

by NIBRS Offense Code

by Judicial District, 2017

#### **Data Declaration**

The USMS collected these arrest data from the USMS internal case-management system.

#### **General Comment**

This table provides the arrests by USMS judicial district. The USMS uses National Crime Information Center (NCIC) offense codes to track the original crime relative to the warrant issued by a local, state, or federal law enforcement agency.

## Methodology

The data used in creating this table are from the arrest made by the USMS for the following NCIC offense codes:

## 09A – 09C Homicide Offenses

NCIC Code	Offense
901	Homicide – willful kill – family – gun
902	Homicide – willful kill – family – weapon
903	Homicide – willful kill – nonfamily – gun
904	Homicide – willful kill – nonfamily – weapon
905	Homicide – willful kill – public officer – gun
906	Homicide – willful kill – public officer – weapon
907	Homicide – willful kill – police officer – gun
908	Homicide – willful kill – police officer – weapon
909	Homicide – negligent manslaughter – vehicle
910	Homicide – negligent manslaughter – weapon
911	Homicide – willful kill – gun
912	Homicide – willful kill – weapon
913	Homicide – John or Jane Doe – no warrant
999	Homicide

## 11A – 11D Sex Offenses

NCIC Code	Offense
1101	Rape – gun
1102	Rape with weapon
1103	Rape – Strongarm
1104	Sex assault – sodomy – boy – gun
1105	Sexual assault – sodomy – man – gun
1106	Sexual assault – sodomy – girl – gun
1107	Sexual assault – sodomy – woman – gun
1108	Sexual assault – sodomy – boy – weapon
1110	Sexual assault – sodomy – girl – weapon
1111	Sexual assault – sodomy – woman – weapon
1112	Sexual assault – sodomy – boy – strongarm
1113	Sexual assault – sodomy – man – strongarm
1114	Sexual assault – sodomy – girl – strongarm
1115	Sexual assault – sodomy – woman – strongarm
1117	Sexual assault – carnal abuse
1118	Rape – elderly
1119	Rape – disabled
1120	Sexual assault – elderly
1121	Sexual assault – disabled
1122	Rape – drug – induced
1123	Sexual assault – drug – induced
1198	Rape
1199	Sexual assault
3601	Sex offense – against child – fondling
3602	Homosexual act with girl
3603	Homosexual act with boy

3604	Incest with minor
3616	Lewd or lascivious acts with minor
3618	Molestation of minor
3620	Sex offense – elderly
3621	Sex offense – disabled
3623	Indecent liberties

#### 13A – 13C Assault Offenses

NCIC Code	Offense
1301	Aggravated assault – family – gun
1302	Aggravated assault – family – weapon
1303	Aggravated assault – family – strongarm
1304	Aggravated assault – nonfamily – gun
1305	Aggravated assault – nonfamily – weapon
1306	Aggravated assault – nonfamily – strongarm
1307	Aggravated assault – public officer – gun
1308	Aggravated assault – public officer – weapon
1309	Aggravated assault – public officer – strongarm
1310	Aggravated assault – police officer – gun
1311	Aggravated assault – police officer – weapon
1312	Aggravated assault – police officer – strongarm
1313	Simple assault
1314	Aggravated assault – gun
1315	Aggravated assault – weapon
1316	Intimidation (includes stalking)
1399	Assault
1601	Threat to bomb
1602	Harassing communication
5215	Aggravated assault – family – gun
5309	Aggravated assault – family – weapon

## 23A – 23H Larceny/Theft Offenses

NCIC Code	Offense
2302	Purse snatching – no force
2303	Shoplifting
2304	Larceny – parts from vehicle
2305	Larceny – from automobile
2306	Larceny – from shipment
2307	Larceny – from coin machine
2308	Larceny – from building
2309	Larceny – from yards
2310	Larceny – from mails
2311	Larceny – from banking – type institution
2312	Larceny – from interstate shipment
2314	Theft for U.S. Government property
2315	Larceny – on US Government Reserve
2316	Larceny – postal
2399	Larceny

#### 26A - 26G Fraud Offenses

NCIC Code	Offense
2601	Fraud – confidence game
2602	Fraud – swindle
2603	Mail fraud
2604	Fraud – impersonate
2605	Fraud – illegal use of credit cards
2606	Fraud – insufficient funds – check
2607	Fraud – false statement
2608	Fraud – by wire
2609	Fraud and abuse – computer
2610	Identity theft
2699	Fraud

## 35A – 35B Drug/Narcotic Offenses

NCIC Code	Offense
3501	Hallucinogen – manufacture
3502	Hallucinogen – distribution
3503	Hallucinogen – sell
3504	Hallucinogen – possession
3505	Hallucinogen
3510	Heroin – sell
3511	Heroin – smuggle
3512	Heroin – possession
3513	Heroin
3520	Opium/derivative – sell
3521	Opium/derivative – smuggle
3522	Opium/derivative – possession
3523	Opium/derivative
3530	Cocaine – sell
3531	Cocaine – smuggle
3532	Cocaine – possession
3533	Cocaine
3540	Synthetic narcotic – sell
3541	Synthetic narcotic – smuggle
3542	Synthetic narcotic – possession
3543	Synthetic narcotic
3550	Narcotic equipment – possession
3560	Marijuana – sell
3561	Marijuana – smuggle
3562	Marijuana – possession
3563	Marijuana – producing
3564	Marijuana
3570	Amphetamine – manufacture
3571	Amphetamine – sell
3572	Amphetamine – possession

3573	Amphetamine
3580	Barbiturate – manufacture
3581	Barbiturate – sell
3582	Barbiturate – possession
3583	Barbiturate
3599	Dangerous drugs
5501	Drugs – adulterated
5502	Drugs – misbranded
5503	Drugs – health or safety

## 36A – 36B Sex Offenses, Nonforcible

Offense
Statutory rape – no force
Incest with adult
Sex offense

## 39A - 39D Gambling Offenses

NCIC Code	Offense
3901	Bookmaking
3908	Gambling device – possession
3909	Gambling device – transport
3999	Gambling

#### **40A – 40C Prostitution Offenses**

NCIC Code	Offense
4001	Keeping house ill fame
4002	Procure for prostitute (pimping)
4003	Commercial sex – homosexual prostitution
4004	Prostitution
4099	Commercial sex

## 64A – 64B Human Trafficking Offenses

NCIC Code	Offense
3622	Transport interstate for sexual activity
4006	Transport female interstate for immoral purpose
4007	Procure for prostitute who is a minor
4008	Procure for prostitute who is an adult
4009	Transport interstate for commercialized sex
6401	Sexual exploitation of minor – material – transport
6404	Sexual exploitation of minor – sexual exploitation of minor – exhibition of minor
6405	Sexual exploitation of minor – sex performance
6407	Sexual exploitation of minor – prostitution

## 100 Kidnapping/Abduction Offenses

NCIC Code	Offense
1001	Kidnap minor for ransom
1002	Kidnap adult for ransom
1003	Kidnap minor to sexually assault
1004	Kidnap adult to sexually assault
1005	Kidnap minor
1006	Kidnap adult
1007	Kidnap hostage for escape
1008	Abduction – no ransom or assault
1009	Kidnap – hijack aircraft
1010	Kidnap minor – parental
1011	Kidnap minor – nonparental
1020	False imprisonment – minor – nonparental
1021	False imprisonment – minor – parental
1099	Kidnapping

## **120 Robbery Offenses**

NCIC Code	Offense
1201	Robbery – business – gun
1202	Robbery – business – weapon
1203	Robbery – business – strongarm
1204	Robbery – street – gun
1205	Robbery – street – weapon
1206	Robbery – street – strongarm
1207	Robbery – residence – gun
1208	Robbery – residence – weapon
1209	Robbery – residence – strongarm
1210	Forcible purse snatching
1211	Robbery – banking – type institution
1212	Carjacking – armed
1299	Robbery

#### **200 Arson Offenses**

NCIC Code	Offense
2001	Arson – business – endangered life
2002	Arson – residence – endangered life
2003	Arson – business – defraud insurer
2005	Arson – business
2006	Arson – residence
2007	Burning offense
2008	Arson – public building – endangered life
2009	Arson – public – building
2099	Arson

## 210 Extortion/Blackmail Offenses

NCIC Code	Offense
2101	Extortion – threat to injure person
2102	Extortion – threat damage property
2103	Extortion – threat to injure reputation
2104	Extortion – threat to accuse person of a crime
2105	Extortion – threat of informing of violence
2199	Extortion

## 220 Burglary/Breaking & Entering

Offense
Burglary – safe vault
Burglary – forced entry – residence
Burglary – force entry – nonresidence
Burglary – no forced entry – residence
Burglary – no force entry – nonresidence
Burglary tools – possession
Burglary – banking type institution
Burglary

#### **240 Motor Vehicle Theft Offenses**

NCIC Code	Offense
2401	Theft and sale of vehicle
2402	Theft and strip vehicle
2403	Theft and use vehicle for other crime
2404	Vehicle theft
2405	Theft of vehicle by bailee
2411	Unauthorized use of vehicle
2499	Stolen vehicle

## **250 Counterfeiting/Forgery Offenses**

NCIC Code	Offense
2501	Forgery of checks
2502	Forgery
2503	Counterfeiting
2504	Passing forged documents
2505	Passing counterfeit
2506	Possess forged
2507	Possess counterfeit
2508	Possess forged/counterfeit – tools
2589	Forgery
2599	Counterfeiting

#### **270 Embezzlement Offenses**

NCIC Code	Offense
2701	Embezzle – business property
2703	Embezzle – banking – type institution
2704	Embezzle – public property
2705	Embezzle – postal
2799	Embezzle

## **280 Stolen Property Offenses**

NCIC Code	Offense
2406	Receive stolen vehicle
2407	Strip stolen vehicle
2408	Possession stolen vehicle
2409	Interstate transport stolen vehicle
2801	Sale of stolen property
2802	Transport interstate stolen property
2803	Receive stolen property
2804	Possession stolen property
2805	Conceal stolen property
2899	Stolen property

## 290 Destruction/Damage/Vandalism of Property Offenses

NCIC Code	Offense
2901	Damage property – business
2902	Damage property – private
2903	Damage property – public
2904	Damage property – business – with explosive
2906	Damage property – public – with explosive
2999	Damage property

## **370 Pornography/Obscene Material Offenses**

NCIC Code	Offense
3700	Obscene material
3701	Obscene material – manufacture
3702	Obscene material – sell
3703	Obscene material – mailing
3704	Obscene material – possess
3705	Obscene material – distribute
3706	Obscene material – transport
3707	Obscene communication
3799	Obscenity
6402	Sexual exploitation of minor – material – photograph
6403	Sexual exploitation of minor – material – film

## **510 Bribery Offenses**

NCIC Code	Offense
5102	Bribe – offering
5103	Bribe – receiving
5104	Bribe
5199	Bribery

## **520 Weapon Law Violation Offenses**

NCIC Code	Offense
5201	Altering identification on weapon
5202	Carrying concealed weapon
5203	Carrying prohibited weapon
5205	Explosive – transporting
5206	Explosives – using
5207	Incendiary device – possess
5210	Licensing – registration weapon
5211	Explosives – possessing
5212	Possession of weapon
5213	Firing weapon
5214	Selling weapon
5216	Threat to burn
5217	Weapon trafficking
5299	Weapon offense

## **720 Animal Cruelty Offenses**

NCIC Code	Offense
NCIC Code	Offense

6201 Conservation – animals

## 90B Curfew/Loitering/Vagrancy Violation

NCIC Code	Offense
5302	Riot – inciting
5304	Riot – interfere firearm
5306	Riot

## **90C Disorderly Conduct**

Offense
Indecent exposure (to minors and adults)
Indecent exposure to minor
Indecent exposure to adult
Disorderly conduct
Public peace

## **90D Driving Under the Influence Offenses**

NCIC Code Offense

5403 Driving under the influence of drugs 5404 Driving under the influence of alcohol

#### 90F Family Offenses, Nonviolent

NCIC Code	Offense
3801	Neglect family
3802	Cruelty toward child
3803	Cruelty toward wife

3805 Contributing to delinquency of minor

3806 Neglect child

3808 Nonsupport of parent 3809 Cruelty toward elderly 3810 Cruelty toward disabled

3811 Neglect elderly 3812 Neglect disabled 3899 Family offense

#### **90G Liquor Law Violations**

NCIC Code Offense 4199 Liquor

#### 90H Peeping Tom

NCIC Code Offense 3619 Voyeurism

#### 90J Trespass of Real Property

NCIC Code Offense 5707 Trespassing

#### 90Z All Other Offenses

NCIC Code	Offense
201	Military desertion
301	Illegal entry
303	Smuggling aliens
399	Immigration
1701	State/local – material witness
1702	Fordered mankerial with one

1702 Federal – material witness
 3612 Failure to register as a sex offender

Failure to register as a sex offender Sex offender registration violation

3617 Sexually violate human remains/necrophilia 4801 Resisting officer 4802 Obstruct criminal investigation 4803 Making false report 4804 Evidence – destroying 4805 Witness - dissuading 4806 Witness – deceiving 4808 Compounding crime 4809 Unauthorized communication with prisoner 4811 Crossing police lines 4812 Failure to report crime 4899 Obstruct police 4901 Escape 4902 Flight to avoid 4903 Aiding prisoner escape 4904 Harboring escape/fugitive 4999 Flight - escape 5001 Bail – secured bond 5002 Bail – personal recognizance 5003 Perjury 5005 Contempt of court 5006 Obstructing justice 5007 Obstructing court order 5008 Misconduct - judicial officer 5010 Contempt of legislature 5011 Parole violation **Probation violation** 5012 5013 Conditional release violation 5014 Mandatory release violation 5015 Failure to appear 5016 Violation of a court order 5099 Obstruct 5307 Assembly - unlawful 5599 Health – safety 5699 Civil rights 5704 Eavesdropping 5799 Invade privacy 5801 Smuggle contraband 5802 Smuggle contraband into prison 5899 Smuggling 6101 Income tax 6102 Sales tax 6199 Tax revenue 6300 Money laundering 6406 Sexual exploitation of minor – via telecommunications Enticement of minor for indecent purposes – via telecommunications 6408 6409 Enticement of minor for prostitution 6410 Enticement of minor for indecent purposes 6499 Exploitation/enticement

Crimes against person

**Property crimes** 

7099

7199

7299	Morals – decency crimes
7399	Public order crimes
8100	Juvenile escape from custody
8101	Juvenile abscond while on parole
8102	Juvenile abscond while on probation

#### **Population estimation**

For the 2017 population estimates used in this table, the FBI computed individual rates of growth from one year to the next for every city/town and county using 2010 decennial population counts and 2011 through 2016 population estimates from the U.S. Census Bureau. Each agency's rates of growth were averaged; that average was then applied and added to its 2016 census population estimate to derive the agency's 2017 population estimate. The U.S. Census Bureau does not provide estimates for Guam, Northern Mariana Islands, and the U.S. Virgin Islands; for these locations, the actual 2010 decennial population counts are used.

# Federal Table 7 DOJ OIG Number of Arrestees

by NIBRS Offense Code by Judicial District, 2017

#### **Data Declaration**

The DOJ OIG collected these arrest data from their internal case-management system.

#### **General Comment**

This table provides the arrests by DOJ OIG judicial districts for violations of sections of the U.S. Code.

#### Methodology

The data used in creating this table are from the arrest information reported in the DOJ OIG's internal case-management system. These data include arrests by DOJ OIG agents as part of joint operations where the OIG has claimed credit as the lead agency. Data were not included for arrests made when local or state codes were used. Many DOJ OIG subjects were arrested for more than one criminal offense. However, in compliance with NIBRS requirements, this data reports the number of distinct subjects arrested and counts them only once in "the most serious offense category" as determined by DOJ OIG.

#### 11A - 11D Sex Offense Arrests

Title	Section
Title 18 USC	2241 – Aggravated sexual abuse
Title 18 USC	2243 – Sexual abuse of a minor or ward
Title 18 USC	2244 – Abusive sexual contact
Title 18 USC	2251 – Sexual exploitation of children
Title 18 USC	2252 – Activities relating to material involving the sexual exploitation of minors

#### 13A - 13C Assault Arrests

Title Section

Title 18 USC 242 – Deprivation of rights under color of law

#### 23A - 23H Larceny and Theft Arrests

Title Section

Title 18 USC 641 – Theft of public money, property or records

Title 18 USC 654 – Theft; officer or employer of United States converting property of

another

#### 26A - 26E Fraud Arrests

Title	Section
Title 18 USC	371 – Conspiracy to commit any offense or to defraud United States
Title 18 USC	666 – Program fraud-theft or bribery concerning programs receiving Federal
	funds
Title 18 USC	1001 – False statements, entries or concealing or covering up a material fact
Title 18 USC	1035 – False statements relating to health care matters
Title 18 USC	1341 – Mail fraud-frauds and swindles
Title 18 USC	1343 – Fraud by wire, radio, or television
Title 18 USC	1347 – Health care fraud
Title 18 USC	1542 – False statements in application and use of passport

#### 35A - 35B Drug and Narcotics Arrests

Title Section

Title 21 USC 843 – Controlled substances-prohibited acts C

Title 21 USC 846 – Attempt or conspiracy to violate Controlled Substances Act

#### 36A - 36B Sex Offenses, Nonforcible

Title Section

Title 18 USC 2243 – Sexual abuse of a minor or ward

Title 18 USC 2244 – Abusive sexual contact

#### **250 Counterfeiting and Forgery Arrests**

Title Section

Title 18 USC 1001 – False statements, entries or concealing or covering up a material fact

#### **270 Embezzlement Arrests**

Title Section

Title 18 USC 641 – Public money, property or records

#### **280 Stolen Property Arrests**

Title Section

Title 18 USC 641 – Public money, property or records

Title 18 USC 2314 – Interstate transportation of stolen property

#### 290 Destruction, Damage, and Vandalism of Property Arrests

Title Section

Title 18 USC 33 – Destruction of motor vehicles or motor vehicle facilities
Title 18 USC 2232 – Destruction or removal of property to prevent seizure

#### **510 Bribery Arrests**

Title	Section
Title 18 USC	2 – Principals [any offense] (aiding and abetting)
Title 18 USC	4 – Misprision of a felony
Title 18 USC	201 – Bribery of public officials and witnesses
Title 18 USC	371 – Conspiracy to commit any offense or to defraud United States
Title 18 USC	1349 – Attempt and conspiracy
Title 18 USC	1791 – Providing or possessing contraband in prison

#### 90Z All Other Offenses Arrests

Title	Section
Title 18 USC	4 – Misprision of a felony
Title 18 USC	371 – Conspiracy to commit any offense or to defraud United States
Title 18 USC	1001 – False statements, entries or concealing or covering up a material fact
Title 18 USC	1018 – False official certificate or writings
Title 18 USC	1512 – Tampering with a witness, victim, or informant
Title 18 USC	1519 – Destruction, alteration, or falsification of records in Federal
	investigations and bankruptcy
Title 18 USC	1791 – Providing or possessing contraband in prison
Title 18 USC	1905 – Disclosure of confidential information

#### **Population estimation**

For the 2017 population estimates used in this table, the FBI computed individual rates of growth from one year to the next for every city/town and county using 2010 decennial population counts and 2011 through 2016 population estimates from the U.S. Census Bureau. Each agency's rates of growth were averaged; that average was then applied and added to its 2016 census population estimate to derive the agency's 2017 population estimate. The U.S. Census Bureau does not provide estimates for Guam, Northern Mariana Islands, and the U.S. Virgin Islands; for these locations, the actual 2010 decennial population counts are used.

# Federal Table 8

## **FBI Employment**

by Gender, 2017

#### **Data Declaration**

The FBI collects these data through the Bureau's internal record-keeping systems.

#### **General comment**

This table provides the total number of FBI employees, distinguished by gender. These data include total FBI special agents, professional support staff, and FBI police officers.

#### Methodology

The information in this table reflects employee counts as of December 2017.

An FBI special agent is defined as a criminal investigator for the federal government who conducts criminal investigations and has arrest authority. Special agents are assigned to FBI field office divisions, FBI Headquarters divisions, or FBI legal attaché offices.

Professional support staff include full-time agency personnel such as intelligence analysts, language specialists, scientists, information technology specialists, clerks, office staff, researchers, etc. assigned to either FBI field office divisions, FBI Headquarters divisions, or FBI legal attaché offices.

FBI police officers are uniformed federal police officers who also have arrest powers and whose primary duty is security of FBI facilities.

#### **Federal Table 9**

#### **ATF Employment**

by Gender, 2017

#### **Data Declaration**

The ATF collects these data through the ATF's internal record-keeping systems.

#### **General comment**

This table provides the total number of ATF employees, distinguished by gender. These data include total ATF special agents, professional support staff, and ATF police officers.

#### Methodology

The information in this table reflects employee counts as of December 2017.

An ATF special agent is responsible for investigating violations of federal laws relating to firearms, explosives, arson, and alcohol and tobacco diversion.

Professional support staff include the areas of intelligence analysis, laboratory sciences, information technology, human resources, and general management.

ATF police officers are uniformed federal police officers who also have arrest powers and whose primary duty is security of ATF facilities.

#### **Federal Table 10**

#### **USMS Employment**

by Gender, 2017

#### **Data Declaration**

The USMS collects these data through the Bureau's internal record-keeping systems.

#### **General comment**

This table provides the total number of USMS employees, distinguished by gender. These data include total deputy U.S. marshals, professional support staff, and USMS police officers.

#### Methodology

The information in this table reflects employee counts as of December 2017.

A deputy U.S. marshal is responsible for apprehending wanted fugitives, providing protection for the federal judiciary, transporting federal prisoners, protecting endangered federal witnesses, and managing assets seized from criminal enterprises.

Professional support staff include administrative officers, human resource specialists/assistants, management and program analysts, budget analysts, investigative research specialists, administrative support assistants, and accountants.

USMS police officers are uniformed federal police officers who also have arrest powers and whose primary duty is security of USMS facilities.

#### **Federal Table 11**

**DOJ OIG Employment** 

by Gender, 2017

#### **Data Declaration**

The ATF collects these data through the ATF's internal record-keeping systems.

#### **General comment**

This table provides the total number of DOJ OIG employees, distinguished by gender. These data include total DOJ OIG special agents and professional support staff.

### Methodology

The information in this table reflects employee counts as of December 2017.

OIG special agents help detect and deter waste, fraud, and abuse within the DOJ, and investigate allegations of criminal and serious administrative misconduct against employees, contractors, and grantees of the FBI, DEA, BOP, ATF, USMS, USAO, and other DOJ components.

Professional support staff include auditors, program analysts, and mission support specialists.

# **Additional Federal Data Tables**

These tables are meant to give the user an idea of the data presented. Download the Excel spreadsheets for a more useful user experience.

**IBRS Offense Code** Assault offenses Robbery 290 510 520 901 Federal Table 3
FBI Number of Arrestees
by NIBRS Offense Code
by FBI Field Office, 2017

#### Federal Table 3A

#### Federal Bureau of Investigation

Number of Arrestees for Child Exploitation, 2017

#### Population per Field Office Arrests Field Office Albany 44 4,029,168 Albuquerque 23 2,088,070 24 739,795 Anchorage Atlanta 29 10,429,379 Baltimore 23 7,014,116 Birmingham 2,874,079 Boston 24 10,598,160 Buffalo 48 2,804,099 Charlotte 46 10,273,419 Chicago 15 9,327,020 Cincinnati 38 5,928,861 25 Cleveland 5,729,748 Columbia 11 5,024,369 45 Dallas 10,773,377 10 6,186,469 Denver Detroit 125 9,962,311 El Paso 9 1,279,350 7 1,427,538 Honolulu Houston 66 8,633,769 56 Indianapolis 6,666,818 16 2,984,100 Jackson Jacksonville 19 5,234,632 Kansas City 60 6,090,229 Knoxville 10 2,621,128 Las Vegas 39 2,998,039 Little Rock 14 3,004,279 27 Los Angeles 19,534,218 Louisville 43 4,454,189 Memphis 4,094,856 23 Miami 40 7.018,226 Milwaukee 11 5,795,483 78 7,201,665 Minneapolis Mobile 13 2,000,668 New Haven 1 3,588,184 New Orleans 13 4,684,333 New York 57 13,639,789 Newark 29 8,136,581 Norfolk 15 1,766,518 Oklahoma City 35 3,930,864 Omaha 34 5,065,787 Philadelphia 76 9,934,958 85 Phoenix 7,016,270 Pittsburgh 36 5,555,499 35 Portland 4,142,776 Richmond 8 4,137,305 29 Sacramento 8,058,982 43 Salt Lake City 5,869,269 St. Louis 46 2,936,426 24 San Antonio 7,618,100 18 San Diego 3,532,692 21 San Francisco 8,410,761 11 3,443,582 San Juan<sup>1</sup> Seattle 20 7,405,743 24 3,475,003 Springfield 42 8,731,542 Tampa Washington, DC 3,260,169

# Federal Table 3A FBI Number of Arrestees for Child Exploitation

by NIBRS Offense Code by FBI Field Office, 2017

<sup>&</sup>lt;sup>1</sup>Population for the San Juan Field Office is a combination of the U.S. Census Bureau's 2010 decennial population for the U.S. Virgin Islands and population estimation for Puerto Rico.

### **Federal Table 4**

# **ATF Number of Arrestees**

# by NIBRS Offense Code

by Judicial District, 2017

Federal Table 4

Bureau of Alcohol, Tobacco, Firearms and Explosives

Number of Arrestees from State-Issued Warrants by NIBRS Offense Code, by Judicial Disctrict, 2017

Mary Number																				
Mathematical part	NIBRS Offense Code	09A Murder and	13A	13C	23H	26A False	26E	35A	35B	100	120	200	270	280	520	Count of	90Z	Count of	Total	Donulation nor
Mart	NIBRS Offense Description	nonnegligent		Intimidation		pretenses/swindle/confi	Wire fraud				Robbery	Arson	Embezzlement							Judicial District
Sex Translate Service			# Arrested	# Arrested	# Arrested	# Arrested	# Arrested	# Arrested	# Arrested	# Arrested	# Arrested	# Arrested	# Arrested	# Arrested	# Arrested		# Arrested		arrestees	
Seem Performance	Grand Total All Judicial Districts															8,987		559	9,546	
NAMES AND STATE OF THE PARTY OF	Alabama, Middle District					_		_	0					0						
SAME AND SAM		0	0				-		0					3						
TABLE STATE OF THE PARTY OF THE		0	0			_			0		-			1				0		
SEMALARIMENT		3	-			_			0			-	-	1				26		
STATES, MATERIAL STATES, AND ASSESSED AS A STATES AND ASSESSED AS A STA	Arkansas, Eastern District	0	0	C	0	0	0		0	0	0			0				0		
STATES, MARCH 1987 1997 1997 1997 1997 1997 1997 1997	Arkansas, Western District	0	0	C	1	1	0	0	0	0	0	0	C	0	8			0		
SAMEN, MARIE BOOK ST.	California, Central District	2	0			1	Ü		3	_				_						
CHAMPA AMERICAN STATE AND ASSOCIATION ASSO	California, Eastern District	0	0			0	-		0	_				_				_		
Grant		0	0		3	0	0		0	0	1			0			19	19		
1		2	1	-	0	2	0	19	0	0	1			1			9	9		
Marker		0	-		0 0	0	1	11	0				-	0				1		
Seare States		1	0			4	0		0					0				2		
Trans. Primer Standard	District of Columbia	0	0	C	0	2	0	5	0	0	0	3	C	0	24			2	36	
Seed Substract Scientific Control of the Control of		1	1	C	6	4			1					1				5		
Seen Author Device		0	0	C	1	1	0		0		0	1	С	0				0		
Seary Barrier Joseph 19 6 6 6 6 6 6 6 7 9 9 9 9 9 9 9 9 9 9 9		0	0		5	1	0	28	0		8	3	0	0				35		
Seed Section Proof Declared 1		0	-			Ů	-	3						0				0		
Search   0   2   0   0   0   0   0   0   0   0		0			-	1	2	-	0	_				0				9		
MARCH 1		0				0	0		0	_				0	5	130		0	5	
March 19 0 0 0 0 0 0 0 0 0 0 0 0 0 0 0 0 0 0		- 0				0	0		0					0	16	19		0	19	
THE PROPERTY AND ADMINISTRATION OF THE PROPERTY AND	Idaho	0	0			0	-	-	0					) 1				2		
Times, Authors Devices   1   0   0   0   0   0   0   0   0   0	Illinois, Central District	2	0		0	1	0		0	0	1	0	C	0	33	40	0	0		
THAME AMERICAN STORY OF THE AMERICAN STORY O	Illinois, Northern District	0	2			5	0		0					6				9		
Markes Markes (1946)  Frank Ma	Illinois, Southern District	1	0			0	0		0					0				3		
New Authors (1964)  New Age Supplied (1964)  N		0	0			Ü	0	11	0					2				5		
See Southern Grant of Carlot		0	1 - 2			Ů	0	7	2	_								4		
Transport		1	1 0			-			0											
SERION, REMIT MATERIAL, SWAMEN TANKS, SWAMEN		1	-			0	n		1											
Reference Menter Delected   C   C   C   C   C   C   C   C   C	Kentucky, Eastern District	0	- 0			1	0	-	0					1						
Lacaman, Marked Protects   C   C   C   C   C   C   C   C   C	Kentucky, Western District	0	0	C	1	0	0	20	0	0	0			1				4		(
Design Septical   Column   C	Louisiana, Eastern District	0	0	C	2	0	0	0	0	0	0			0	26	29	0	0		(
Marker	Louisiana, Middle District	0	0	C	0	0	0	1	0	0	0			0				0		
Marguard	Louisiana, Western District	0	0	_		1	0	-	0	_				0				0		1
Mean-Austral		0	0		-	3	0		0	0	1			0				. 1		(
Manages from Posted    C		5	1		0	3	0		0	0	3			1				53		
Modelley Modelley Color   1		1	-		1	1	0		0	3	0			0				24		
Momental 0 0 0 1 1 2 0 0 0 1 1 0 0 0 1 1 1 1 1 1		0	0			2	0		0					1				9		,
Manages, Andrew Monters    0		0	0	C	1	3	0		0	0	1			1				3		(
Manuel, Estate Distort Manuel, Manuel Distort Manuel, Manue	Mississippi, Northern District	0	0	1	. 0	1	0	1	0	0	0	0	C	0	17	20	1	1	21	(
Missoul, Western Detect   0   0   1   0   1   0   1   0   1   1	Mississippi, Southern District	0	0	C	0	0	0		0	0	0			0				4		-
Moderand D		0	0	0	1	5	0		0	0	0			1				7		
New York Confidence   1		0	0	0	, ,	1	0	17	0	_	_			0				8		
New Service Service		0	1			0	-	11	0	_				0				0		
New Personal Process   Color		0	1		-	0	-		0	_				1				2		
The Markey		0	0			4	0		0					0				0		
New York, Externed Posterict	New Jersey	0	0	C	0	3	0	7	0	0	4	1	C	0				12		(
New York, Northern District	New Mexico	0	0	0	0	0	0	17	0	0	1	0	C	0	47	65	1	. 1		(
New York, Septem District 0 1 0 0 0 7 0 5 0 0 1 16 4 0 0 98 131 50 135 130 130 130 130 130 130 130 130 130 130	New York, Eastern District	1	0			Ů	0	7	0					1						
New York, Western District 0 0 0 0 0 0 0 0 0 0 0 0 0 0 0 0 0 0 0		1	1			1			0	_								_		(
North Carelon, Mode District:  O C C C C C C C C C C C C C C C C C C		2	1			7	0		0					0						
New Carelina, Model District:  O O O S O		0	1			0	0		1					1 2				13		
New Contains, Western District:  O O O O O O O O O O O O O O O O O O O		0		-	5	0	0	5	0	0	9			0				0		
Neth Dakades 0 0 0 0 0 1 0 0 1 0 0 3 0 0 0 3 0 0 0 3 0 0 0 3 0 0 0 46 47 0 0 47 0 0 47 0 0 6 0 0 0 0 0 0 0 0 0 0 0 0 0 0 0 0	North Carolina, Western District	0	0	0	4	0	0	18	0	0	5			0				3		
OND, No. Southern District OND, Southern District OND SOUTHERN DIS	North Dakota	0	0	0	0	1	0		0	0	0	3	C	0				0		
ONLO SOMEPHOR DISTRICT  ONLO ONLO ONLO ONLO ONLO ONLO ONLO ONL	Northern Mariana Islands <sup>1</sup>	0	0	C	0	0	0		0	-				0	0	0	0	0	0	
Olkhahoms, Assemb District  O O O O O O O O O O O O O O O O O O O	Ohio, Northern District	0	1			-	-		0					_				1		
Oklahoma, Northern District  O O O O O O O O O O O O O O O O O O O	Ohio, Southern District	0	4			-	-		0									5		
Oldahoms, Western District  0 0 0 0 1 1 0 3 0 0 0 3 3 0 0 0 0 0 1 1 3 18 0 0 18 0 0 0 0 0 0 0 0 0 0 0 0 0 0 0		0	1 - 2		-		-		0	_				1			-	-		
Oregon		0	1			-		1	1					1 -				1 0		
Pennsylvania, Mediale District 0 1 0 3 22 0 14 0 0 0 5 0 3 93 141 4 4 145 Pennsylvania, Western District 0 0 0 0 1 1 0 5 1 0 0 0 0 1 1 5 5 5 8 1 1 1 1 69 Pennsylvania, Western District 0 0 0 0 1 1 0 1 5 5 5 8 1 1 1 1 69 Pennsylvania, Western District 0 0 0 0 0 1 1 0 1 5 5 5 8 1 1 1 1 69 Pennsylvania, Western District 0 0 0 0 0 0 1 1 0 0 1 1 5 5 74 3 3 77 Pentro Rico 0 1 0 0 0 0 0 0 0 0 0 0 0 0 0 0 0 0 0	Oregon	1	0	0	0 0	1	0	3	0					0	33		1	. 1		
Pennsylvania, Middle District 0 0 0 0 1 1 0 5 1 0 0 0 0 1 1 50 5 1 1 1 0 6 7 7 7 1 1 0 1 1 1 1 1 6 9 8 8 1 1 1 1 6 9 8 8 1 1 1 1 6 9 8 8 1 1 1 1 6 9 8 8 1 1 1 1 6 9 8 8 1 1 1 1 1 6 9 8 8 1 1 1 1 1 6 9 8 9 8 1 1 1 1 1 1 1 1 1 1 1 1 1 1 1 1	Pennsylvania, Eastern District	0	1		3	22	0	14	0	0	0			3	93	141	4	4		
Pierro Bico 0 0 0 0 0 0 0 0 0 0 0 0 0 0 0 0 0 0 0	Pennsylvania, Middle District	0	0	C	0	1	0	5	1					1		58	11	11		
Nede island    O   O   O   O   O   O   O   O   O	Pennsylvania, Western District	0	0	C	1	9	0	7	0	0	0			1			1	3		
South Calorina	Puerto Rico	0	0	0	0	0	0	9	0	0	3			0				4		
South Dakkota 0 0 0 0 1 0 0 0 7 0 0 1 0 0 0 8 57 3 3 3 60   Tennessee, Eastern District 0 0 0 0 0 0 1 1 0 0 0 0 0 1 1 102 128 15 134   Tennessee, Western District 0 0 0 0 0 0 0 1 1 0 0 0 0 0 0 1 1 102 128 15 134   Tennessee, Western District 0 0 0 0 0 0 0 0 0 0 1 1 0 0 0 0 0 0 0		0	1 - 0	-	0	0	0	2	0	0	0			0				- 0		
Tennessee, Battern District 0 0 0 0 2 1 1 0 22 0 0 0 0 0 1 102 128 15 13 148   Tennessee, Western District 0 0 0 0 0 0 1 0 0 0 0 0 0 0 0 0 0 0 0		- 0	1	-	1 1	2	0	34	0	-	1			1				2		
Tennessee, Middler District 0 0 0 0 0 1 0 7 0 0 1 0 0 0 5 74 6 6 80   Tennessee, Middler District 0 0 0 0 0 6 4 1 1 17 1 1 0 3 0 0 0 2 122 156 12 12 168   Tennessee, Middler District 5 0 0 0 0 3 0 0 1 27 1 0 0 0 1 0 0 0 117 155 7 7 162   Tennessee, Middler District 5 0 0 0 0 3 0 0 1 27 1 0 0 0 1 1 0 0 0 117 155 7 7 162   Tennessee, Middler District 5 0 0 0 0 3 0 0 1 27 1 0 0 0 1 1 0 0 0 1 17 155 7 7 162   Tennessee, Middler District 5 0 0 0 0 0 0 0 0 0 0 0 0 0 1 0 0 0 1 1 0 0 0 1 1 0 0 0 1 1 7 155 7 7 1 12     Tennessee, Middler District 5 0 0 0 0 0 0 0 0 0 0 0 0 0 0 0 0 0 0		n	-	-	7	1	n	22	n	0	n			1				15		
Tennesse, Western District 0 0 0 6 4 1 1 17 1 0 3 0 0 2 122 156 12 12 188 Texas, Eastern District 5 0 0 0 3 0 1 27 1 0 0 0 1 1 0 0 0 117 155 7 7 152 Texas, Northern District 0 0 0 0 0 0 0 0 0 0 0 0 0 0 0 0 0 0 0	Tennessee, Middle District	0	0		_	1	0		0	_				0						
Texas, Eastern District 5 0 0 0 3 0 1 27 1 0 0 1 1 0 0 117 155 7 7 162   Texas, Northern District 0 0 0 0 0 2 3 3 0 28 1 0 0 0 1 0 3 189 227 65 45 272   Texas, Southern District 0 0 0 1 1 0 3 189 227 65 45 272   Texas, Southern District 0 0 0 1 1 6 13 0 0 32 0 0 0 7 0 0 0 1 1 197 287 17 17 306   Texas, Western District 0 0 0 1 1 6 13 0 7 0 0 0 5 0 0 0 3 147 182 4 182 4 186   Usb. Virginis, Anishads 1 0 0 0 0 0 0 0 0 0 0 0 0 0 0 0 0 0 0	Tennessee, Western District	0	0	_			1		1	_	-	0	C	2	122	156		12		
Texas, Southern District 2 0 0 8 40 0 32 0 0 7 0 0 1 1 197 227 17 17 304 Texas, Western District 0 0 0 1 6 13 0 7 0 0 5 0 0 0 3 1447 182 4 4 186 U.S. Virgin Islands \(^1\) U.S. Virgin Islands \(^1\) U.S. Virgin Islands \(^1\) 0 0 0 0 0 0 0 0 0 0 0 0 0 0 2 2 0 0 0 2 Ush 0 0 0 0 0 0 0 0 0 0 0 0 0 0 0 0 0 0 0	Texas, Eastern District	5	0			0	1		1					0						
Texas, Western District 0 0 1 1 6 13 0 7 0 0 5 0 0 3 147 182 4 186 U.S. Virgin Islands 1 0 0 0 0 0 0 0 0 0 0 0 0 0 0 0 0 0 0		0	- 0		2	3	0		1					3						
U.S. Virgin Islands 1		2	0	- 0	8			32	0					1						
Utah 0 0 0 0 0 0 0 0 0 0 0 0 0 0 0 0 0 0 0		0	-	1	6			7	0					3	147	182	4			
Vermont   1   0   0   1   0   0   22   0   0   1   0   0   0   15   40   5   5   45   Virginia, Fastern District   0   3   3   0   0   146   221   9   9   220   0   0   14   0   0   0   15   40   5   5   45   Virginia, Fastern District   1   0   0   0   0   0   0   0   0   0		0	-		0	0	0	-	0	-	1 -			1		2	1	- 0		
Virginia, Estern District         0         3         0         5         19         3         39         0         0         3         3         0         0         146         221         9         9         230           Washington, Estern District         1         0         0         9         4         0         21         0         0         1         0         0         1         38         75         5         5         80           Washington, Eastern District         0         0         0         0         0         0         1         0         0         37         46         1         1         47           Washington, Western District         0         0         0         1         2         0         3         0         0         0         5         5         5         80           Washington, Western District         0         0         0         1         1         0         7         1         0         4         80         96         0         0         5         8         0         0         0         9         3         3         62         Western District         0		1	-	-	0	0	0	5	0	0	1 0			, 0	36		1 -	1		
Virginia, Western District 1 0 0 9 4 0 21 0 0 0 1 0 1 38 75 5 80 80 Washington, Eastern District 0 0 0 0 0 0 0 0 0 0 0 1 0 0 0 1 1 0 0 1 38 75 5 80 80 Washington, Western District 0 0 0 0 0 0 0 0 0 0 0 0 0 0 0 0 0 0 0		1	, ,			0	2		0											
Washington, Eastern District         0         0         0         0         0         0         0         0         1         1         47           Washington, Western District         0         0         0         1         2         0         3         0         0         0         2         0         0         51         59         3         3         62           West Virginia, Southern District         0         0         0         1         1         0         7         1         0         1         1         0         96         0         0         96           West Virginia, Southern District         0         0         0         4         0         0         5         0         0         0         0         0         96         0         0         58           Wisconsin, Castern District         1         0         1         1         1         0         2         0         0         0         0         4         53         1         1         58           Wisconsin, Western District         0         0         0         0         0         0         0         0         0         0<	Virginia, Western District	1	0						0					1				5		
Washington, Western District         0         0         1         2         0         3         0         0         2         0         0         51         59         3         3         62           West Virginia, Northern District         0         0         0         1         1         1         0         1         1         1         0         4         86         0         0         96           West Virginia, Southern District         0         0         0         4         0         0         5         0         0         0         0         0         96         0         96         0         96         0         96         0         96         0         96         0         96         0         96         0         96         0         96         0         96         0         96         0         96         0         96         0         96         0         96         0         96         0         98         0         98         0         98         0         98         0         98         0         98         0         98         0         98         0         98         0 </td <td>Washington, Eastern District</td> <td>0</td> <td>0</td> <td></td> <td></td> <td></td> <td>-</td> <td></td> <td>0</td> <td></td> <td></td> <td></td> <td></td> <td>0</td> <td></td> <td></td> <td></td> <td>. 1</td> <td></td> <td></td>	Washington, Eastern District	0	0				-		0					0				. 1		
West Virginia, Northern District         0         0         0         1         1         0         7         1         0         1         1         0         96         0         58         0         0         58	Washington, Western District	0			1	2	0	3	0	0	0	2	C	0	51			3		
Wisconsin, Eastern District 1 0 1 1 1 0 2 0 0 0 3 0 0 44 53 1 1 54 Wisconsin, Western District 0 0 0 0 0 0 0 0 0 0 1 0 0 0 0 14	West Virginia, Northern District	0	0	C	1	1	0	7	1	0	1			4				0		
Wisconsin, Western District 0 0 0 0 0 0 0 0 1 0 0 0 1 0 1 0 0 14		0	-		4	0	0	5	0	_				0				0		
		1	0	1	1	1	-	2	0	_				0				1		
	Wisconsin, Western District Wyoming					-	-	_	0					_				0	14 64	

<sup>&</sup>lt;sup>1</sup> The population figures for Guam, Northern Mariana Island, and U.S. Virgin Islands were gathered from the 2010 U.S. Census.

Federal Table 5
USMS Number of
Arrestees from
Federally-Issued
Warrants
by NIBRS Offense Code

by NIBRS Offense Code by Judicial District, 2017

Federal Table 6 USMS Number of Arrestees from State-Issued Warrants

by NIBRS Offense Code by Judicial District, 2017

#### **Federal Table 7**

#### **DOJ OIG Number of Arrestees**

by NIBRS Offense Code by Judicial District, 2017

Federal Table 7

Department of Justice Office of the Inspector General

Number of Arrestees by NIBRS Offense Code, by Judicial District, 2017

Part	NIBRS Offense Code	11A - 11D	13A - 13C	23A - 23H	26A - 26E	35A - 35B	36A - 36B	250	270	280	290	510		90Z			
Mathematical   Math										Stolen	Destruction/damage		Count of arrestees		Count of arrestees	Total	
Section   Sect	NIBRS Offense Description	Sex offenses			Fraud offenses				Embezzlement	property	/vandalism of	Bribery	for Group A	alcohol &	for Group B	number of	Population per Judicial District
Sear-Print of Mary Sear-Print of Sear-Print													Offenses		Offenses	arrestees	
Selection (1988) 1989   1989				# Arrested				# Arrested			# Arrested		90		15	102	229 276 001
Same, patient matter   S				1				0			0		1	0	0	103	1,151,840
Same and Company of the company of t	Alabama, Northern District													0	0	1	2,878,062
Section							-								0	0	844,845 730 705
Search, Search Breider   2														1	1	6	7,016,270
Advance				-										0	0	0	1,641,446
Scheme   Company   Compa								-						0	0	0	1,362,833
Authors (1964)														0	0	1	8,094,481
General	California, Northern District		0	0	0	0			0	1	0	0	1	0	0	1	8,401,302
Section											-			0	0	1	3,520,515
Section				-				-						0	0	0	3,588,184
Sept. March 2000ED			0	0	0	0			0	0		0	0	0	0	0	961,939
Fig.   September			_					-			-			0	0	1	693,972
Fine Part March Ma			_					_			0	_		0	0	0	1,858,835
Series Authority Series   1		0			1		1	0			0	0	2	0	0	2	7,008,137
Series, Marchesteries														0	0	0	2,011,173
Seminary 1														1	1	3	6,831,493 1,586,713
Sead   0   0   0   0   0   0   0   0   0											-	-		0	0	0	159,358
Monte, Section   10		0	0	0	1	0	0		0	0	0	0	1	0	0	1	1,427,538
Manual Registration   1														0	0	0	1,716,943
THURSE, SECURE MODEL STATE OF THE STATE OF T															0		2,209,511 9,334,009
Models American District														0	0	0	1,258,503
Some Anthermotives   0   0   0   0   0   0   0   0   0	Indiana, Northern District		0	0		0		_	0	0	-	0	0	0	0	0	2,595,142
Some Submert Detect								-			0			0	0	1	4,071,676
Section   Column											0			0	0	0	1,325,687 1,820,024
Sendos, Mesche Debet   0   0   0   0   0   0   0   0   0														0	0	0	2,913,123
Managang Market											-	-		1	1	5	2,211,234
Monatons Marker Desired   0   0   0   0   0   0   0   0   0								-			-			0	0	0	
Sample   0   0   0   0   0   0   0   0   0								-			0			0	0	0	836,722
Marginard	Louisiana, Western District	0		-			0	0			0			0	0	1	2,160,297
Nescalanders   0														0	0	0	1,335,907
Mortgay, Mestern District  O O O O O O O O O O O O O O O O O O O														0	0		6,859,819
Morespage Nomes and Moresp														0	0	1	6,450,976
Message, Northern Desiret  Message, Sandhern Des								-			0			0	0	0	3,511,335
Messissipp, Southern Emissipp											0			0	0	0	5,576,606
Missour, Mestern District 0 0 0 0 0 0 0 0 0 0 0 0 0 0 0 0 0 0 0				-							-			0	0	2	1,870,845
Moretans	Missouri, Eastern District														0	0	2,936,329
Neershale 0 0 0 0 0 1 1 0 0 0 0 1 1 0 0 0 0 0 0								-			-			0	0	0	3,177,203
Nevsdamp						-		_			-			0	0	1	1,920,076
New Nextery	Nevada	0	0	0					0	0	0	0	0	0	0	0	2,998,039
New Meekes	·										0			0	0	1	1,342,795
New York, Post-Product														0	0	1	2,088,070
New York, Southern District 0 0 0 0 0 0 0 0 0 0 0 0 0 0 0 0 0 0 0		3				4	0				0	1	8	0	0	8	8,352,340
New York, Western District			_					-			-			2	2	4	3,405,511
North Carolinn, Gattern District:  0 0 0 0 0 0 0 0 0 0 0 0 0 0 0 0 0 0 0						_		_			0			0	0	0	2,804,099
North Capillas, Western District 0 0 0 0 0 0 0 0 0 0 0 0 0 0 0 1 7745.  Northern Mariana Islands		1			0		0	0			0			0	0	1	4,040,346
North Dakolez Northern Markins Mands 0 0 0 0 0 0 0 0 0 0 0 0 0 0 0 0 0 0 0														0	0	0	2,982,908
Northern Markans Islands														0	0	0	3,250,165 755,393
Ohio, Northern District Ohio, Sauthern Ohio, Sauthern District Ohio, Sauthern Ohio, Sauthern District Ohio, Sauthern Ohio,	1	0	0	0	0	0	0	0	0	0	0	0	0	0	0	0	53,883
Oklahoma, Kastern District  O O O O O O O O O O O O O O O O O O O	Ohio, Northern District							-			_				1	1	5,729,748
Oklahoma, Northern District  0 0 0 0 1 0 0 0 0 0 0 0 0 0 0 0 0 0 0															0		5,928,861
Oklahoma, Western District  1 0 0 0 1 0 0 0 0 0 0 0 0 0 0 0 0 0 0															0		744,540 1,063,380
Pennsylvania, Eastern District  Dennsylvania, Middle District  Dennsylvania, Western District  Dennsyl	Oklahoma, Western District	1	. 0	0	1	0	0	0	0	0	0	3	5	0	0	5	2,122,944
Pennsylvania, Middle District 0 0 0 0 0 0 0 0 0 0 0 0 0 0 0 0 0 0 0														1	1	1	4,142,776
Penersylvania, Western District														0	0	0	5,738,564 3,327,331
Rhode Island			0	0		0			0	0	_	0	0		0		3,739,642
South Carolina	Puerto Rico														0		3,337,177
South Dakota 0 0 0 0 0 0 0 0 0 0 0 0 0 0 0 0 0 0 0											-			0	0	0	1,059,639 5,024,369
Tennessee, Eastern District 0 0 0 0 0 0 0 0 0 0 0 0 0 0 0 0 0 0 0											-			0	0	0	5,024,369 869,666
Tennesse, Western District 0 0 0 0 0 0 0 0 0 0 0 0 0 0 0 0 0 0 1 1 1 1 1 1.572, Texas, Eastern District 1 1 0 0 0 0 0 1 1 0 0 0 0 0 0 0 0 0 0	Tennessee, Eastern District		0	0		0			0	0	0	0	0	0	0	0	2,621,077
Texas, Eastern District 0 0 0 0 0 0 0 0 0 0 0 0 0 0 0 0 0 0 0											-				0	0	2,522,866
Texas, Northern District														0	1	3	1,572,041 3,975,190
Texas, Western District 3 0 0 0 0 0 0 0 0 0 0 0 0 0 0 0 0 0 0	Texas, Northern District	1	. 0	0	6	0	0	0	0	0	0	2	9	0	0	9	7,327,013
U. S. Virgin Islands <sup>1</sup> U. S. Virgin Islan		0									-			1	1	4	9,779,201
Utah 0 0 0 0 0 0 0 0 0 0 0 0 0 0 0 0 0 0 0		3												0	0	3	7,223,192 106,405
Vermont         0 </td <td></td> <td>-</td> <td></td> <td></td> <td></td> <td>0</td> <td></td> <td>3,101,833</td>											-				0		3,101,833
Virginia, Bastem District         0         0         0         0         0         0         0         0         0         0.51,51           Virginia, Westerm District         0         0         0         0         0         0         0         0         0         0         0         0         0         0         0         0         1         1         1         1         2         2,318,4           Washington, Western District         0         0         0         0         0         0         0         0         0         0         1         1         1         1         2         1,2613,4 <td></td> <td>0</td> <td>0</td> <td>623,657</td>															0	0	623,657
Washington, Eastern District         0         0         1         0         0         0         0         0         1         1         1         2         1,603,1           Washington, Western District         0         2         2         2         0         0         0         2         2.865,3         8         8         9         9         0			0	0	0	0	0	0	0	0	-	0	0	0	0	0	6,151,524
Washington, Western District       0 <td< td=""><td></td><td></td><td></td><td></td><td></td><td></td><td></td><td></td><td></td><td></td><td>0</td><td></td><td></td><td>1</td><td>1</td><td>2</td><td>2,318,496 1,603,175</td></td<>											0			1	1	2	2,318,496 1,603,175
West Virginia, Northern District         0         <											0			0	0	0	5,802,568
West Virginia, Southern District         0         0         0         0         0         0         0         950,3           Wisconsin, Eastern District         0 <td>West Virginia, Northern District</td> <td></td> <td>0</td> <td>0</td> <td>0</td> <td>0</td> <td></td> <td></td> <td>0</td> <td>0</td> <td></td> <td>2</td> <td>2</td> <td></td> <td>0</td> <td></td> <td>865,333</td>	West Virginia, Northern District		0	0	0	0			0	0		2	2		0		865,333
Wisconsin, Western District 0 0 0 0 1 0 0 0 0 0 0 0 0 0 0 0 0 0 0															0		950,524
														0	0	0	3,408,621 2,386,862
լ սլ	Wyoming	0			0		0		0		-			0	0	0	579,315

 $<sup>^{1} \</sup>text{The population figures for Guam, Northern Mariana Island, and U.S. Virgin Islands were gathered from the 2010 U.S. Census.}$